

A STRATEGY FOR IDENTIFICATION OF BUILDING STRUCTURES UNDER BASE EXCITATIONS

G. Amato¹ and L. Cavaleri²

¹ PhD Student, Dipartimento di Ingegneria Strutturale e Geotecnica ,University of Palermo, Italy. ² Professor, Dipartimento di Ingegneria Strutturale e Geotecnica ,University of Palermo, Italy. Email: <u>cavaleri@diseg.unipa.it</u>

ABSTRACT :

In this paper the evolution of a time domain dynamic identification technique based on a statistical moment approach is presented. This technique is usable in the case of structures under base random excitations in the linear state and in the non linear one. By applying $It\hat{o}$ stochastic calculus special algebraic equations can be obtained depending on the statistical moments of the response of the system to be identified. Such equations can be used for the dynamic identification of the mechanical parameters and of the input. The above equations, differently from many techniques in the literature, show the possibility to obtain the identification of the dissipation characteristics independently from the input. Through the paper the first formulation of this technique, applicable to non linear systems, based on the use of a restricted class of the potential models, is presented. Further a second formulation of the technique in object, applicable to each kind of linear systems and based on the use of a class of linear models characterized by a mass proportional damping matrix, is described.

KEYWORDS: system identification, linear and non linear models, white noise, civil structures, mass proportional damping

1. INTRODUCTION

In the last three decades different identification techniques have been formulated based on the dynamic response of the systems to be identified. The first techniques requested the knowledge of the input (in deterministic or in probabilistic sense) both in the field of linear system identification (e.g. McVerry, 1980; Shinozuka et al., 1982) and in the field of non-linear system identification (e.g. Panet and Jezequel, 2000; Yang and Lin, 2004; Saadat et al., 2004). But input is not always simply obtainable as in the case of environmental excitations. On the other hand, the fact of not being constrained to measure the input is an advantage anyway.

In the last years, the interest in developing techniques valid in the case of unmeasurable or unmeasured input, to which this paper is addressed, has increased. In this field, referring to time invariant systems – namely, whose mechanic characteristics can be defined independently from the time and the state variables - some interesting parametric approaches have been proposed in the literature (Vasta and Roberts, 1998; Roberts and Vasta, 2000). In the field of the non-parametric approaches, the works in (Rüdinger and Krenk, 2001) and in (Rüdinger, S. Krenk, 2004) have to be remembered.

In the works referenced above the damping estimation dependence from the characteristics of the input is stressed evidencing also the connected estimation difficulties. These difficulties increase in the case of hysteretic systems (or in general for systems which change their mechanical characteristics because of deterioration) for the identification of which the knowledge of the input is also requested (e.g. Yang and Lin, 2004; Saadat et al., 2004).

The actual framework of the research in dynamic identification shows that the improvement of the available techniques or the formulation of new techniques, not depending on input data, is an objective to be reached. In the present paper a time domain approach is discussed first devoted to the identification of MDOF non-linear systems under a unmeasured unknown white noise input, then an implementation of this one, devoted to linear



systems but with some specific properties that make it better than the first from the computational point of view, is described .

In the first and in the second case the identification procedure consists of three stages. The stiffness parameters and the dissipation ones are obtained respectively in the first and in the second stage while the input parameters are obtained in the third one. In each stage $It\hat{o}$ calculus (Jazwinsky, 1970) is resorted and some analytical manipulations, are carried out in order to obtain the solving equations.

For identification purpose, in the first case, a particular class of potential models referred with the acronyms RPM is used. For this class the energy dissipation depends on the velocities and on a polynomial of the total energy of the system, while the restoring forces may be any type of non-linear function of the displacements to which a potential energy can be associated (Cavaleri and Di Paola, 2000, Cavaleri et al., 2003). RPMs have been used here mainly for the following reasons: i) their analytical properties make simple the positing of an identification problem; ii) RPMs allow one to describe the behaviour of a very wide class of non-linear systems, as is was shown in (Cavaleri and Di Paola, 2000, Cavaleri et al., 2003); iii) the response of RPM in a statistical sense is known exactly, and therefore, once the equations describing the structural behaviour are found, the problem of finding their solution is also solved.

In the second case a class of linear models is used, characterized by a mass proportional damping. Also in this case the structure of the model allows to formulate in a simple way the identification algorithm, further, as in the first case, the response in a statistical sense is known exactly, that being an advantage for each following predictive analysis.

2. FIRST FORMULATION: THE MODELS USED AND THE ALGORITHM OBTAINED

This formulation is based on the use of RPMs whose analytical form is

$$\ddot{X} + \mathbf{K} \frac{\partial}{\partial \dot{X}} g(H) + \mathbf{r}(X) = \mathbf{W}; \ H = h(X, \dot{X})$$
(2.1)

where X is the N-dimensional displacement vector, the upper dot means time derivative, r(X) is any non-linear function vector representing the restoring forces, and W(t) (the external input) is a vector of zero mean white noise processes characterized by the correlation matrix R whose ij-th term R_{ij} is

$$R_{ij} = E \left[W_i(t) W_j(t+\tau) \right] = 2\pi K_{ij} \delta(\tau)$$
(2.2)

In Eqn. (2.2) $E[\cdot]$ is the average operator, t means time, τ is a time delay, $\delta(\tau)$ is the Dirac's delta and K_{ij} is the ij-th term of the matrix K, that is the Power Spectral Density (PSD) matrix of W. In Eqn. (2.1) $h(X, \dot{X})$ is the total energy of the system, that is

$$h(X, \dot{X}) = \frac{1}{2} \dot{X}^T \dot{X} + U(X)$$
(2.3)

 $U(\mathbf{X})$ being the potential energy whose partial derivatives are the restoring forces $(r_i(\mathbf{X}) = \partial U(\mathbf{X})/\partial X_i)$ with $\frac{\partial}{\partial \dot{\mathbf{X}}}$ is a velocity gradient operator, that is $\frac{\partial}{\partial \dot{\mathbf{X}}}^T = \left[\frac{\partial}{\partial \dot{X}_1}, \dots, \frac{\partial}{\partial \dot{X}_2}\right]$, finally $g(\cdot)$ is a non-linear function.

The second term in the left side of Eqn. (2.1) constitutes a vector of dissipation forces depending on some

The 14th World Conference on Earthquake Engineering October 12-17, 2008, Beijing, China



invariant parameters and the PSD matrix K. For the aim of this study a polynomial form of the function g(H) has been fixed, that is

$$g(H) = \pi \sum_{j=l}^{s} a_j [h(\mathbf{x}, \dot{\mathbf{x}})]^j$$
(2.4)

where a_j (j=1,...,s) are the above invariant parameters. By some analytical manipulations and by applying the *Itô* calculus the following equations can be obtained, respectively, for the identification of the stiffness parameters and of the dissipation parameters

$$E\left[\ddot{X}X_{i}^{2k-1}\right] + E\left[\mathbf{r}(X)X_{i}^{2k-1}\right] = \mathbf{0}$$
(2.5)

$$-\sum_{j=1}^{3} ja_{j}E\left[H^{m+j-2}\dot{X}_{i}^{2}\right] + E\left[H^{m-1}\right] + (m-1)E\left[H^{m-2}\dot{X}_{i}^{2}\right] = 0$$
(2.6)

These equations, varying k and m, describes a set having as coefficients the averages of some functions of the response and as unknowns the parameters mentioned before. Hence Eqn.(2.5) and Eqn.(2.6) can be used once the above averages are evaluated by processing the system response. Eqn.(2.5) and Eqn.(2.6) do not depend on the parameters that define the input, this fact constituting a simplification in the identification problem. Nevertheless Eq.(2.6) is not sufficient for the identification of the damping forces depending also on the PSD matrix of the input. Hence a complete estimation of the dissipation forces depends on the identification of the matrix K. Further analytical manipulations (Cavaleri, 2006) allow to obtain the following equation for the identification of each term of the matrix K

$$E\left[\dot{X}_{q}\ddot{X}_{i}^{+}\right] = -\pi K_{iq} \tag{2.7}$$

where the signum (+) means that the quantity \ddot{X}_i^+ is shifted of dt with respect of \dot{X}_q . The details regarding the strategies for obtaining Eqn.(2.5-2.6) can be found in (Cavaleri and Papia, 2003; Cavaleri, 2006).

As above mentioned, once the model parameters are identified the response of the system can be obtained in statistic sense thanks to the knowledge of the exact expression of the probability density function (pdf), that is

$$p_{\boldsymbol{X},\dot{\boldsymbol{X}}}(\boldsymbol{x},\dot{\boldsymbol{x}}) = c \exp\left(-\frac{1}{\pi}g\left(h(\boldsymbol{x},\dot{\boldsymbol{x}})\right)\right); \frac{1}{c} = \int_{-\infty}^{+\infty} \dots \int_{-\infty}^{+\infty} \exp\left(-\frac{1}{\pi}g\left(h(\boldsymbol{x},\dot{\boldsymbol{x}})\right)\right) dx_1 \dots dx_n d\dot{x}_1 \dots d\dot{x}_n$$
(2.8)

Observe that this pdf gives an equal distribution in probability of the velocities in each degree of freedom. This fact does not prevent the use for systems that, as more usually, are featured by a different distribution in probability of the velocities. This fact will be clarified in the next section.

3. FIRST FORMULATION: COMPUTER SIMULATION

The response was generated by means of the following three-degrees-of-freedom model

$$\ddot{X} + \alpha f(\dot{X}) + r(X) = W; \quad \left[f(\dot{X})\right]^{T} = \left[\dot{X}_{1}^{3}, \dot{X}_{2}^{3}, \dot{X}_{3}^{3}\right];$$

$$\left[r(X)\right]^{T} = \left[b_{1}X_{1}^{3} + b_{2}X_{2} + b_{3}X_{3}; c_{1}X_{1} + c_{2}X_{2}^{3} + c_{3}X_{3}; d_{1}X_{1} + d_{2}X_{2} + d_{3}X_{3}^{3}\right]$$
(3.1)

The 14th World Conference on Earthquake Engineering October 12-17, 2008, Beijing, China



where r(X) is a restoring force vector, α is a dissipation time invariant parameter that was assumed equal to 0.005. The values of the parameters of the restoring forces and the entries of the PSD matrix of the input (k_{ij}) were fixed as follows

$$b_1 = 200; b_2 = -100; b_3 = 0; c_1 = -100; c_2 = 200; c_3 = -100; d_1 = 0; d_2 = -100; d_3 = 100; K_{ij} = K_0 = 100 \ \forall i, j$$
(3.2)

It is simply recognizable that Eqn.(3.1) does not belong to the class of RPMs and does not give the same statistics for the velocities in each degree-of-freedom. Once the time history of the input was generated by the PSD matrix, the system response was calculated by the fourth order Runge Kutta integration of Eqn.(3.1) and was processed by the identification algorithm.

For the identification, the following RPM was selected

$$\ddot{\boldsymbol{X}} + \pi \left(\hat{a}_1 + 2\hat{a}_2 H \right) \hat{\boldsymbol{K}} \dot{\boldsymbol{X}} + \hat{\boldsymbol{r}} \left(\boldsymbol{X} \right) = \boldsymbol{W}$$
(3.3)

where $\hat{r}(X)$ and the entries \hat{K}_{ij} of \hat{K} were assumed to have the following form

$$\overline{r}(X) = \hat{b}_1 X_1^3 + \hat{b}_2 X_2 + \hat{b}_3 X_3; \ \hat{c}_1 X_1 + \hat{c}_2 X_2^3 + \hat{c}_3 X_3; \ \hat{d}_1 X_1 + \hat{d}_2 X_2 + \hat{d}_3 X_3^3; \ \hat{k}_{ij} = \hat{K}_0$$
(3.4)

where now $\hat{a}_1, \hat{a}_2, \hat{b}_1, \hat{b}_2, \hat{b}_3, \hat{c}_1, \hat{c}_2, \hat{c}_3, \hat{d}_1, \hat{d}_2, \hat{d}_3, \hat{K}_0$ are coefficients to be estimated. The algorithm will be effective if, at the end of the identification procedure, the following identities are obtained

$$\hat{b}_1 = b_1, \, \hat{b}_2 = b_2, \, \hat{b}_3 = b_3, \, \hat{c}_1 = c_1, \, \hat{c}_2 = c_2, \, \hat{c}_3 = c_3, \, \hat{d}_1 = d_1, \, \hat{d}_2 = d_2, \, \hat{d}_3 = d_3; \, \hat{K}_0 = K_0$$
(3.5)

Referring to the PSD matrix, because of the different distribution in probability of the velocities of the "real system", the estimation of \hat{K}_{ij} by Eqn.(2.7) were further processed: it was proved that a good estimation of \hat{K}_0 could be obtained by meaning the results of Eqn.(2.7) itself, that is

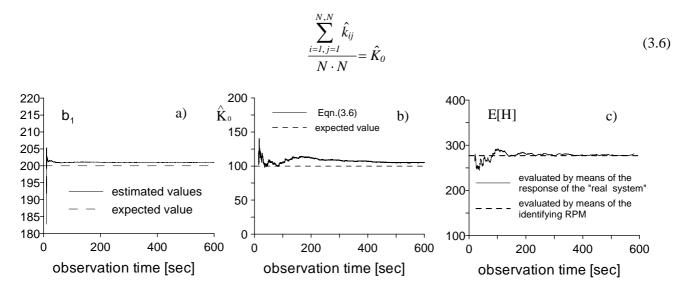


Figure 1 Estimation of the stiffness parameter b₁ (a) and of the input parameter (b); evaluation of the average of the energy by the identifying model (c)



Once the parameters \hat{a}_1 , \hat{a}_2 were estimated, the energy moment of the "real system", depending on the variance of the velocities in each degree-of-freedom, could be compared to the energy moment obtainable by the pdf of the RPM used for the identification, so to verify the suitability of the dissipation parameters obtained. In Fig. 1 the results of the estimation of the stiffness parameter b_1 , of the parameter defining the input, K_0 , and the comparison between the average of the energy of the identified system, obtained from its response, and the average of the energy of the identifying model, calculated by its pdf, are inserted. The estimations are made at each instant during an observation time of 600 sec. Figure 1 shows that a good estimation is possible after few seconds of observation, that is basic for a system that is supposed time invariable.

4. SECOND FORMULATION: THE MODELS USED AND THE ALGORITHM OBTAINED

Now, attention is focused on a restricted class of MDOF linear models that can be described by the following relationship

$$M\ddot{X} + D\dot{X} + SX = W \tag{4.1}$$

where M is the NxN diagonal mass matrix (N is the number of degrees of freedom modelled by Eqn.(4.1)), D is a damping matrix and S is the stiffness matrix, while W assume the significance specified above. Let the model (4.1) refer to classically damped systems with distinct un-damped natural frequencies and D simply proportional to the matrix M, that is

$$\boldsymbol{D} = \boldsymbol{\alpha} \boldsymbol{M} \tag{4.2}$$

Taking Eqn.(4.2) into account, in the case of base excitation, Eqn. (4.1) can be rewritten in the form:

$$M\ddot{X} + \alpha M\dot{X} + SX = MLW_0 \tag{4.3}$$

L being the N-dimensional vector assuming the form $L^T = [1, 1, ..., 1]$ and W_0 the white noise base input whose power spectral density is K_0 . By multiplying both sides of Eqn.(4.3) by M^{-1} one obtains

$$\ddot{X} + a\dot{X} + S^*X = LW_0; \ S^* = M^{-1}S$$
(4.4)

By some analytical manipulations and by applying the $It\hat{o}$ calculus the following equations can be obtained, respectively, for the identification of the stiffness parameters, of the dissipation parameter and of the input parameter (the details can be found in (Benfratello et al., 2008)):

$$E\left[\ddot{X}X_{i}\right] + S^{*}E\left[XX_{i}\right] = 0$$
(4.5)

$$E\left[\dot{X}_{i}\ddot{X}_{i}^{+}\right] = -\alpha E\left[\dot{X}_{i}^{2}\right]$$
(4.6)

$$\sum_{i=I}^{N} E\left[\dot{X}_{i}\dot{X}_{i}^{+}\right] = -\pi N K_{0}$$

$$(4.7)$$

5. SECOND FORMULATION: COMPUTER SIMULATION

The response was generated by means of the following three-degrees-of-freedom shear building model

$$M\ddot{X} + \alpha M\dot{X} + SX = MLW_0 \tag{5.1}$$



where M is the diagonal matrix in which each diagonal term has the value of $2 \cdot 10^4$, while S is the stiffness matrix having the following components

$$\mathbf{S} = \begin{bmatrix} b_1 & b_2 & b_3 \\ c_1 & c_2 & c_3 \\ d_1 & d_2 & d_3 \end{bmatrix} = \begin{vmatrix} 4 \cdot 10^6 & -2 \cdot 10^6 & 0 \\ -2 \cdot 10^6 & 4 \cdot 10^6 & -2 \cdot 10^6 \\ 0 & -2 \cdot 10^6 & 2 \cdot 10^6 \end{vmatrix}$$
(5.2)

Eqn. (5.1) can be rewritten in the form

$$\ddot{X} + \alpha \dot{X} + S^* X = L W_0;$$

$$S^* = M^{-1} S = \begin{bmatrix} \hat{b}_1 & \hat{b}_2 & \hat{b}_3 \\ \hat{c}_1 & \hat{c}_2 & \hat{c}_3 \\ \hat{d}_1 & \hat{d}_2 & \hat{d}_3 \end{bmatrix} = \begin{bmatrix} m_1^{-1} & & \\ & m_2^{-1} & \\ & & & m_3^{-1} \end{bmatrix} \begin{bmatrix} b_1 & b_2 & b_3 \\ c_1 & c_2 & c_3 \\ d_1 & d_2 & d_3 \end{bmatrix} = \begin{bmatrix} 200 & -100 & 0 \\ -100 & 200 & -100 \\ 0 & -100 & 100 \end{bmatrix}$$
(5.3)

in order to obtain a mass matrix normalized form to which the identification algorithm refers.

Three different simulations were performed, characterized by different values of the dissipation parameter α and of the input parameter K_0 . For the identification, the following linear model was selected

$$\ddot{X} + \tilde{\alpha}\dot{X} + \tilde{S}^*X = \tilde{W}; \quad \tilde{S}^* = \begin{bmatrix} \tilde{b}_1 & \tilde{b}_2 & \tilde{b}_3 \\ \tilde{c}_1 & \tilde{c}_2 & \tilde{c}_3 \\ \tilde{d}_1 & \tilde{d}_2 & \tilde{d}_3 \end{bmatrix}$$
(5.4)

where $\tilde{b}_1, \tilde{b}_2, \tilde{b}_3, \tilde{c}_1, \tilde{c}_2, \tilde{c}_3, \tilde{d}_1, \tilde{d}_2, \tilde{d}_3$ were now coefficients to be estimated. The PSD of the base excitation, to be estimated, was \tilde{K}_0 . Clearly, the algorithm will be effective if, at the end of the identification procedure, the following identities are obtained:

$$\tilde{b}_1 = \hat{b}_1, \ \tilde{b}_2 = \hat{b}_2, \ \tilde{b}_3 = \hat{b}_3, \ \tilde{c}_1 = \hat{c}_1, \ \tilde{c}_2 = \hat{c}_2, \ \tilde{c}_3 = \hat{c}_3, \ \tilde{d}_1 = \hat{d}_1, \ \tilde{d}_2 = \hat{d}_2, \ \tilde{d}_3 = \hat{d}_3, \ \tilde{K}_0 = K_0, \ \tilde{\alpha} = \alpha$$
(5.5)

In the next Figures the results obtained in one of the simulations are shown.

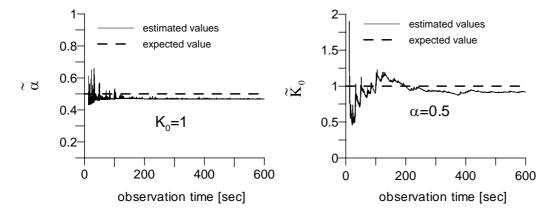


Figure 2 Estimation of the dissipation parameter (a) and of the input parameter (b)



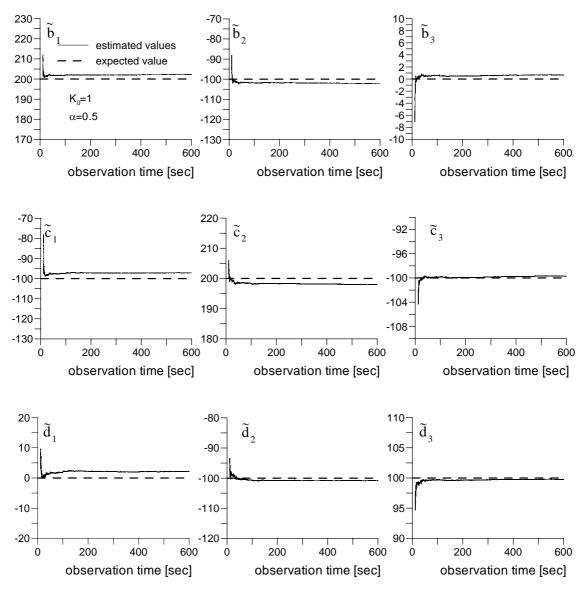


Figure 2 Estimation of the stiffness parameters

6. CONCLUSIONS

Two formulations of an identification technique based on a statistic moment approach have been discussed. The above technique is suitable for civil structures under a base excitation that can be modelled as a white noise.

The first formulation uses a class of potential models characterized by an equal probabilistic distribution of the velocities in each degree of freedom but is usable, thanks to proper manipulations, for the identification of systems that, as usual, are characterized by a different probability distribution of the velocities. An application shows the possibility to obtain a good estimation for the stiffness parameters, for the input characteristics and for the dissipation ones. Further the suitability of this formulation to non linear systems has been proved.

The second formulation of the technique in object is proper for linear systems and is based on linear models with a mass proportional damping. An application shows the capacity of obtaining a good estimation of the stiffness and of the dissipation parameters and of the input characteristics.



The technique discussed has the advantage of being applicable in the case of unmeasured or unmeasurable input. Further the algorithms of the first and of the second formulation evidence the possibility to estimate dissipation and input parameters by uncoupled equations differently from the analytical procedures more frequently proposed in the literature.

REFERENCES

Benfratello, S., Cavaleri, L., Papia, M., (2008). Identification of stiffness, dissipation and input parameters of multi degree of freedom civil systems under unmeasured base excitations. *Prob. Eng. Mech.*, doi:10.1016/j.probengmech.2008.06.001.

Cavaleri, L., (2006). Identification of stiffness, dissipation and input parameters of randomly excited non-linear systems: capability of Restricted Potential Models (RPM). *Int J Non-Linear Mech.*, **41:9**, 1068-1083.

Cavaleri, L., Di Paola, M., (2000). Statistic moments of the total energy of potential systems and applications to equivalent non-linearization. *Int. J. Non-Linear Mech.*, **35**, 573-587.

Cavaleri, L., Di Paola, M., Failla, G., (2003). Some properties of multi-degree of freedom potential systems and application to statistical equivalent non-linearization. *Int. J. Non-Linear Mech.*, **38:3**, 405-421.

Cavaleri, L., Papia, M., (2003). A new dynamic identification technique: application to the evaluation of the equivalent strut for infilled frames. *Eng. Struct.*, **25**, 889-901.

Jazwinsky, A.H., (1970). Stochastic processes and filtering theory. Academic Press.

McVerry, G.H., (1980). Structural identification in the frequency domain from earthquake records. *Earthquake Engineering and Structural Dynamics*, **8**, 161-180.

Panet, M., Jezequel, L., (2000). Dissipative unimodal structural damping identification. Int. J. Non-Linear Mech., 35, 795-815.

Roberts, J.B, Vasta, M., (2000). Parametric identification of systems with non-Gaussian excitation using measured response spectra. *Prob. Eng. Mech.*, **15**, 59-71.

Rüdinger, F., Krenk, S., (2001). Non-parametric system identification from non-linear stochastic response. *Prob. Eng. Mech.*, **16**, 233-243.

Rüdinger, F., Krenk, S., (2004). Identification of nonlinear oscillator with parametric white noise excitation. *Nonlinear Dynamics*, **36**, 379-403.

Saadat, S., Buckner, G.D., Furukawa, T., Noori, M.N. (2004). An intelligent parameter varying (IPV) approach for non-linear system identification of base excited structures. *Int. J. Non-Linear Mech.*, **39**, 993-1004.

Shinozuka, M., Yun, C., Imai, H., (1982). Identification of linear structural dynamic systems. J. Eng. Mech., **108: 6**, 1371-1390.

Vasta, M., Roberts, J.B., (1998). Stochastic parameter estimation of non-linear systems using only higher order spectra of the measured response. *J. Sound Vib.*, **213**, 201-221

Yang, J.N., Lin, S., (2004). On-line identification of non-linear hysteretic structures using an adaptive tracking technique. *Int. J. Non-Linear Mech.*, **39**, 1481-1491.