

## EFFECT OF VERTICAL MOTION OF EARTHQUAKE ON RC BRIDGE PIER

# A.RAHAI<sup>1</sup> and M.AREZOUMANDI<sup>2</sup>

<sup>1</sup> Professor, Dept. of Structural Engineering, Amirkabir University, Tehran, Iran <sup>2</sup> Research assistant, Dept. of Structural Engineering, Amirkabir University, Tehran, Iran Email: rahai@aut.ac.ir Email: m\_a\_aku@yahoo.com

#### **ABSTRACT :**

In seismic design of RC piers, designers usually don't consider effect of vertical motion, however, measurements of ground motion during past earthquakes indicate that the vertical acceleration maybe exceed the horizontal acceleration.

Analyses of actual bridges indicate that, in general, the vertical motion will increase the level of response and the amount of damage sustained by a highway bridge. Vertical motion generates fluctuating axial forces in the columns, which cause instability of the hysteresis loops. Furthermore, vertical motion can generate forces of high magnitude in the abutments and foundations that are not accounted for by the current seismic design guidelines. Also, the impulsive vertical motion induces the circumferential crack on RC piers.

This paper presents analytical study for investigation of vertical motion effects on actual RC bridge.

In this study, linear and nonlinear time history analysis (Tabas, Northridge and Kobe scaled records) under two case of loading; in the first case, bridge was subject to horizontal motion of earthquakes whereas in the second case bridge was subject to horizontal motion of case1 in addition to vertical motion.

Analyses indicate vertical motion will increase the axial loads, axial and shear strain and variation of longitudinal displacement and shear force are negligible.

**KEYWORDS:** VERTICAL MOTION, BRIDGE PIER, RC.



### **1. INTRODUCTION**

Structural vibration was the main cause of damage to or failure of, many bridges during the San Fernando earthquake of Feb. 9, 1971. This problem has been studied by researches both analytically and experimentally. A compilation of literature resulting from some of this work can be found in a report published by the Applied Technology Council. Although the previous work has been extensive and has contributed significantly to the enhancement of seismic design of highway bridges, it is not complete in a sense that most of this work considered only the horizontal motion of earthquake. As result of this, the current guideline for seismic design of highway bridges, recommended by AASHTO, consider only the two horizontal component of ground motion in the analysis and design of highway bridge structures.

Most of the previous research was limited to studies of flexural behavior of RC columns under constant axial load. Studies by Gilbertsen and Moehle (1980) and Abrams (1987) have done some experimental studies that considered the variation in axial force. Theoretical research done by Emori and Schnobrich (1978) and Keshvarzian and Schnobrich (1984) also considered the effects of fluctuating axial force on the response or RC frame- wall structures. However, in these studies the axial force variation was proportional to the moment or lateral load. Further more; the level of the axial force was small compared to the balance load of the section.

One of the few studies where uncoupled variations of axial and lateral forces have been considered is an experimental test on a single column Kreger and Linbeck (1986). It is shown that the behavior of the column depends greatly on the time history of the axial force. The result of analytical study by the Saadeghvaziri and Foutch (1988) also indicates the no proportional variation in axial load are not just another parameter that be considered in the framework of current approaches, but that it s effects are so significant that new methodology and models are needed to assess the inelastic cyclic response of RC column under uncoupled fluctuation in axial and lateral loads. [2]

Note that uncoupled variation in axial and lateral loads prevails when structures are under the combined effects of vertical and horizontal earthquake motion. Results show that nonproportional fluctuations in the axial force have significant effect on post-elastic cyclic response of RC columns. Also the hysteresis loops are not of Massing type. [3]

Owing to uncoupled variations in the axial and lateral forces, the hysteresis loops are very unstable and asymmetric. They demonstrate significant fluctuation in the stiffness and strength of the column. As a result of compressive axial load the column stiffness increases. Consequently, the amount of lateral shear and moment that is carried by the column increases. This, in turn, increases the possibility of failure in the column, its foundation and abutments. On the other hand, tensile axial force reduces the shear and moment capacity of the cross-section. This may lead to shear failure or yielding under bending moments that are much lower than anticipated design. Note that unexpected yielding of columns has been reported for many bridges during past earthquakes. [3]

Experimental and analytical studies performed about reappearance of circumferential crack RC piers during Hyogoken-Nanbu earthquake (1995). Results indicate large positive inertia force will cause large tensile force and a circumferential crack in RC piers. (Ishikawa, 2000). [4]

Vertical motion caused change of final failure collapse of some of the studied piers from flexural to sever diagonal shear failure. For other cases, failure mode did not change but severity of diagonal cracking was higher due to Hz & VI motion than that due to Hz motion. Due to vertical motion, ductility level of piers decreases and the included plastic strain increases. (Machida, 2000). [5]

#### 2. METHOD OF STUDY

The actual RC bridge that consists of four spans (10.25, 22.5, 22.5, 10.25 m) with three - column bent. The cross - section of piers is circles of 1.2 m in diameter that spaced 4 m apart. Every pier has 25 reinforcement of 32 mm steel bar. The confinement to piers is provided by 2\*14 mm spiral bars arranged at 75 mm centers at the pier ends and by 125 mm centers in non-critical sections. The material properties of concrete and steel bar are shown in table1.

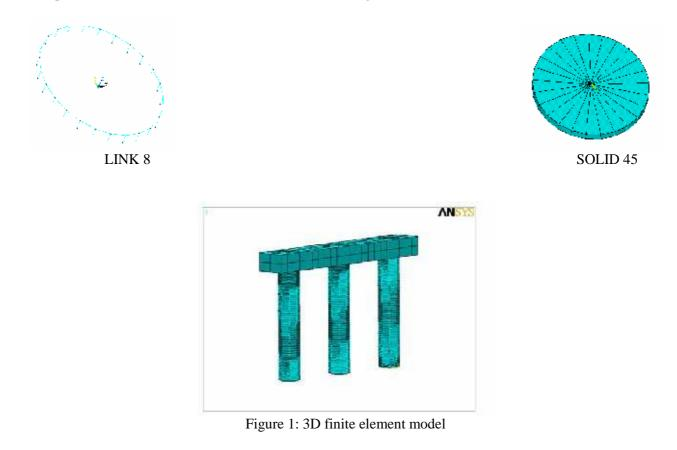


Concrete N/mm2	Compressive	Young's	
	strength	modules	
	30	2.70E+04	
<u>Ct1</u>		Young's	
Steel N/mm2	Yield stress	modules	
	300	2.10E+05	

Table1: material	properties of concrete and steel bar

#### 3. MODELING

In 3D model, concrete was modeled as 8-node isoparametric 3D element (solid 45) and 2-node 3D truss-element (link 8) for modeling both of longitudinal and transverse reinforcement. The superstructure and live loads were represented by concentrated mass and distributed force at top of the pier respectively. Finite element software named ANSYS was utilized in the analysis. Drucker-Prager criterion was adopted to consider nonlinearity of concrete. Nonlinearity of steel reinforcement was adopted by Von-Misses criterion. A bilinear elasto-plastic material model was used or reinforcement. Figure 1shows the 3D finite element model.



In this study, nonlinear time history analyses was used with Tabas (1978), Northridge (1994), Kobe (1995) scaled records under two cases of loading, in the first Hz motion only and in the second case Hz & VI motion is performed. Characteristics of records are shown in table2



Record	Date Ms Peak of Hz Peak of V1				
Tabas	1978	7.7	.932g	.741g	
Northridge	1994	6.8	.838g	.532g	
Kobe	1995	7.2	.889g	.337g	

The records scaled by UBC codes. (table 3)

Tables. Scaled factor (OBC code)				
Direction	Record			
	TABAS	NORTHRIDGE	KOBE	
Hz	0.383	0.532	0.592	
V1	0.299	0.889	0.726	

Table3: Scaled factor (UBC code)

#### 4. RESULT OF ANALYSIS

#### 4.1. linear time history analyses

Figure 2 shows the axial force time histories of Kobe record for the central pier under horizontal and horizontal and vertical excitation. It is clear that fluctuation of axial forces under horizontal ex citation is small (178 ton). Contrary, when vertical motion is included in the analysis the maximum compressive axial load is equal to 199.4 ton and the minimum compressive axial load is equal to 157.5 ton.

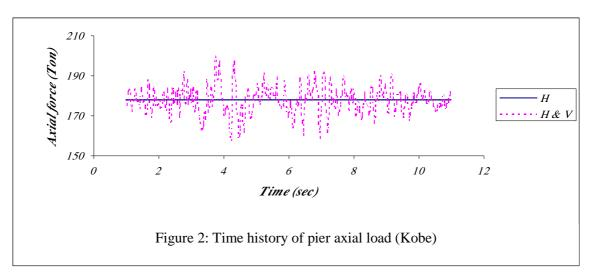


Figure 3 and figure 4 indicate that effect of vertical motion on shear response and longitudinal displacement of pier are negligible.



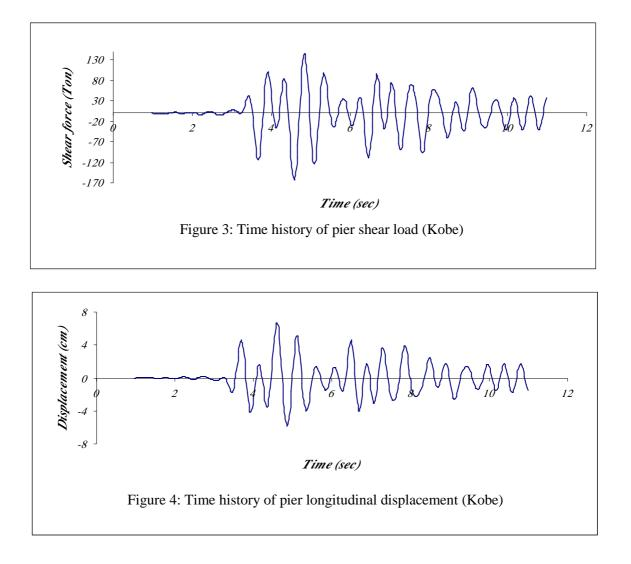


Table 4 shows maximum and minimum compressive axial loads of Northridge and Tabas records for two cases.

Table 4: Max & Min of axial loads				
Record	Hz	V1		
	112	Min	Max	
	Ton	Ton	Ton	
Tabas	178	154.6	207.8	
Northridge	178	154.4	216.8	

Table 4	: Max	& M	in of	axial	loads	

#### 4.2. Nonlinear time history analyses

Figure 5 shows the axial force time histories of Kobe record for the central pier under horizontal and horizontal and vertical excitation. It is clear that fluctuation of axial forces under horizontal excitation is small (178 ton). Contrary, when vertical motion is included in the analysis the maximum compressive axial load is equal to 199 ton and the minimum compressive axial load are equal to 157.7 ton.



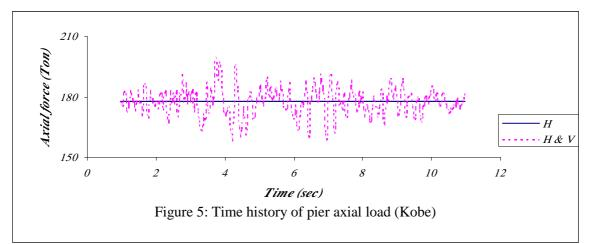
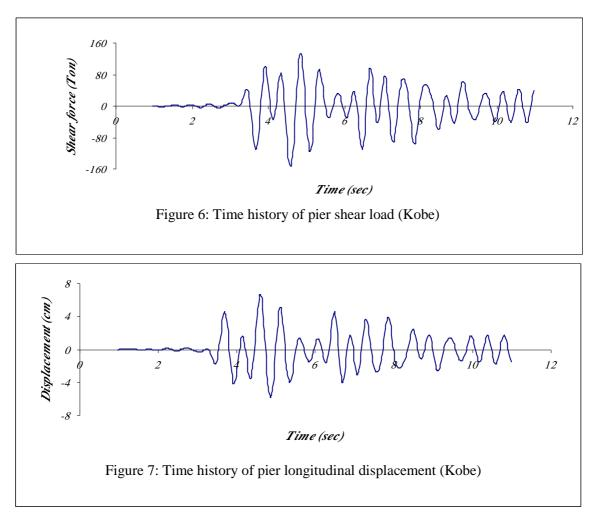


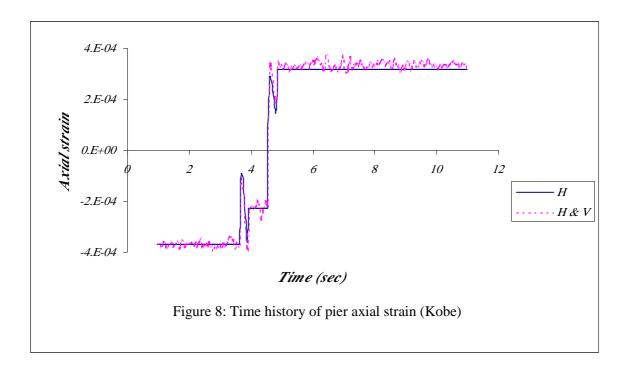
Figure 6 and figure 7 indicate that effect of vertical motion on shear response and longitudinal displacement of pier are negligible.

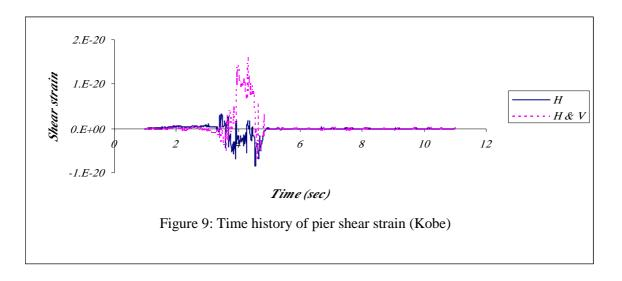


## The 14<sup>th</sup> World Conference on Earthquake Engineering October 12-17, 2008, Beijing, China



Figure 8 illustrates the effect of vertical motion on axial strain response for RC pier. Both tensile and compressive strain increased due to vertical motion. Figure 9 indicates the effect of vertical motion on shear strain response for RC pier. Shear strain in the second case changed significantly due to vertical motion.







## **5. CONCLUTION**

Vertical component has remarkable influence on the inelastic response of RC piers and should be included in the seismic design of such structural elements. Due to vertical motion:

- 1- Fluctuating axial force will increase.
- 2- Axial strain will increase.
- 3- Shear strain will increase.
- 4- Variation of longitudinal displacement and shear force are negligible.

#### REFERENCES

1- M. Lew. (1992). "Characteristics of vertical ground motion recorded during recent California earthquake" 10WCEE, Paper NO. 211.

2- M. Ala. Saadeghvaziri & D. A. Foutch. (July1990). "Behavior of RC columns under nonprportionally varying axial loads "*Journal of structural engineering: VOL. 116, NO 7.* 

3- M. Ala. Saadeghvaziri & D. A. Foutch.( July 1991). "Nonlinear response of RC highway bridges under the combined effect of horizontal and vertical earthquake motion "*Journal of Earthquake Engineering and Structural Dynamics*: VOL. 20, NO 6.

4- N. Ishikawa. (2000). "Structural response of RC pier under vertical earthquake shock" 12WCEE, Paper NO. 518.

5- A. Machida. (2000). "Effect of vertical motion of earthquake failure mode and ductility of RC bridge piers" 12WCEE, Paper NO. 463.

6- ANSYS, (1997). Basic Analysis Procedures Guide, Theory and Element Reference Manuals Release 5.4, ANSYS Inc., Canonsburg PA..