STATISTICAL REPORT

OF

GRADES AWARDED

2019-20/I



DECEMBER -2019

Office of the Dean of Academic Affairs

Indian Institute of Technology Kanpur

LIST OF CONTENTS

S.No.	CONTENTS	Page No
1	Figure 1: Distribution of all grades awarded to UG and PG students Across the institute.	1
2	Figure 2: Distribution of all grades awarded to UG students	1
3	Figure 3: Distribution of all Core courses grades awarded to UG students	2
4	Figure 4: Distribution of all grades awarded to PG students	2
5	Figure 5: Distribution of all grades awarded to UG students	3
6	Figure 6: Distribution of all grades awarded to PG students	4
7	Figure 7: AE department distribution of grades awarded to UG students	5
8	Figure 8: BSBE department distribution of grades awarded to UG students	5
9	Figure 9: CE department distribution of grades awarded to UG students	6
10	Figure 10: CGS department distribution of grades awarded to UG students	6
11	Figure 11: CHE department distribution of grades awarded to UG students	7
12	Figure 12: CHM department distribution of grades awarded to UG students	7
13	Figure 13: CSE department distribution of grades awarded to UG students	8
14	Figure 14: ECO department distribution of grades awarded to UG students	8
15	Figure 15: EE department distribution of grades awarded to UG students	9
16	Figure 16: ES department distribution of grades awarded to UG students	9
17	Figure 17: HSS department distribution of grades awarded to UG students	10
18	Figure 18: IME department distribution of grades awarded to UG students	10
19	Figure 19: Design department distribution of grades awarded to UG students	11
20	Figure 20: ME department distribution of grades awarded to UG students	11
21	Figure 21: MS department distribution of grades awarded to UG students	12
22	Figure 22: MSE department distribution of grades awarded to UG students	12
23	Figure 23: MTH department distribution of grades awarded to UG students	13
24	Figure 24: PHY department distribution of grades awarded to UG students	13
25	Figure 25: PSE department distribution of grades awarded to UG students	14
26	Figure 26: AE department distribution of grades awarded to PG students	15
27	Figure 27: BSBE department distribution of grades awarded to PG students	15
28	Figure 28: CE department distribution of grades awarded to PG students	16
29	Figure 29: CGS department distribution of grades awarded to PG students	16
30	Figure 30: CHE department distribution of grades awarded to PG students	17
31	Figure 31: CHM department distribution of grades awarded to PG students	17
32	Figure 32: CSE department distribution of grades awarded to PG students	18
33	Figure 33: ECO department distribution of grades awarded to PG students	18
34	Figure 34: EE department distribution of grades awarded to PG students	19
35	Figure 35: ES department distribution of grades awarded to PG students	19
36	Figure 36: HSS department distribution of grades awarded to PG students	20
37	Figure 37: IME department distribution of grades awarded to PG students	20
38	Figure 38: Design department distribution of grades awarded to PG students	21
39	Figure 39: ME department distribution of grades awarded to PG students	21
40	Figure 40: MS department distribution of grades awarded to PG students	22
41	Figure 41: MSE department distribution of grades awarded to PG students	22
42	Figure 42: MTH department distribution of grades awarded to PG students	23
43	Figure 43: PHY department distribution of grades awarded to PG students	23
44	Figure 44: PSE department distribution of grades awarded to PG students	24

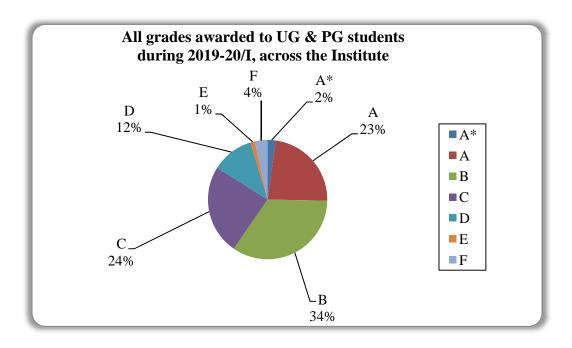


Figure 1
Distribution of all grades awarded to UG and PG students across the institute

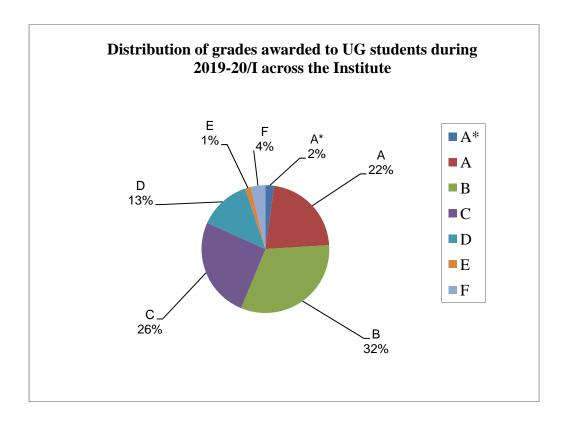


Figure 2 (UG students) include all students who have a 5 or 6-digit roll number (All B. Tech, Msc-2yr, BT part of BT-MT)

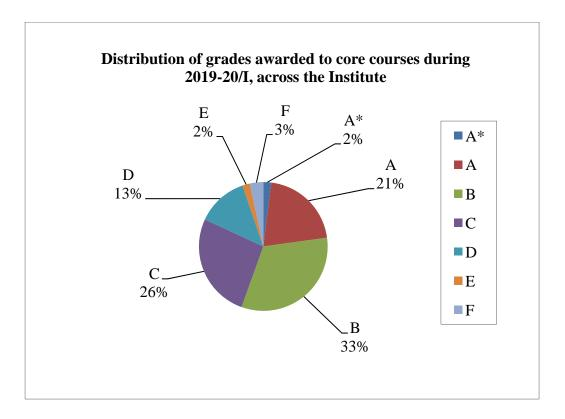


Figure3:

Data for Core course numbers: TA101A, ESO206A, LIF101A, ESO202A, ESO208A, ESO201A, CHM101A, CHM102A, ESC101A, ESO207A, ECO101A, ESC201A, ESO203A, ESO213A, ART106A, ENG112C, ENG122A, ENG124A, ENG125A, PHI140A, PSY151A, PSY151B, PSY152A, SOC171A, SOC171B, SOC171C, ESO204A, ESO209A, TA202A, ESO205A, TA201A, MSO202A, MSO203B, MTH101A, PHY101A, PHY103A

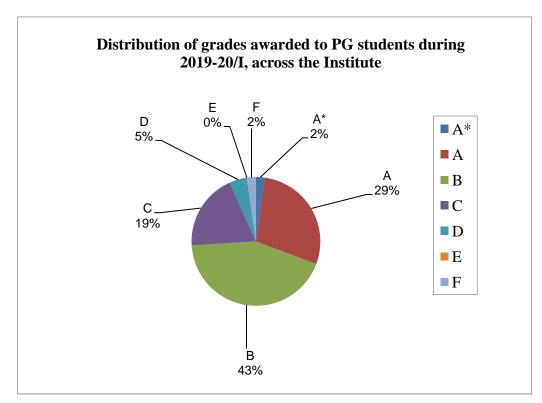


Figure 4: PG students include all students (All M. Tech, MT Part of BT-MT, PhD, MBA, M. Des, and VLFM)

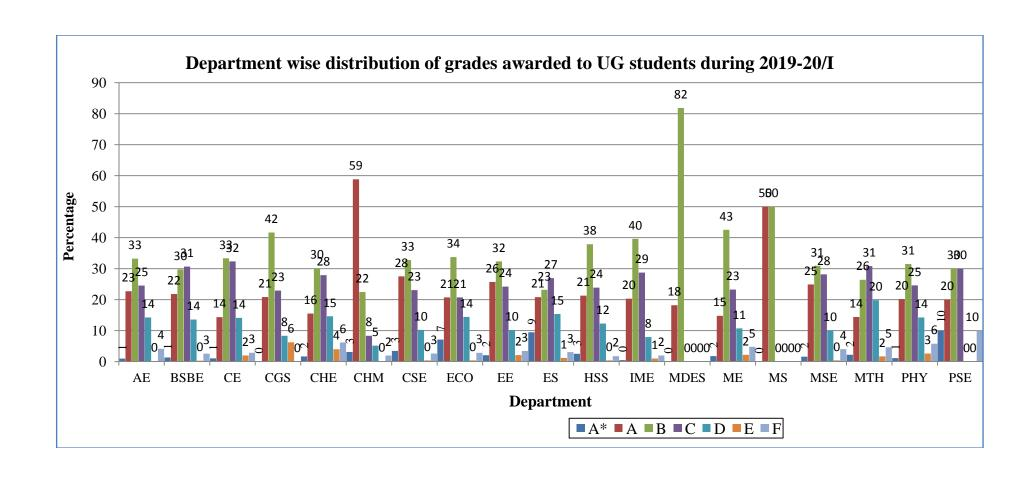


Figure 5: Distribution of all grades awarded to UG students

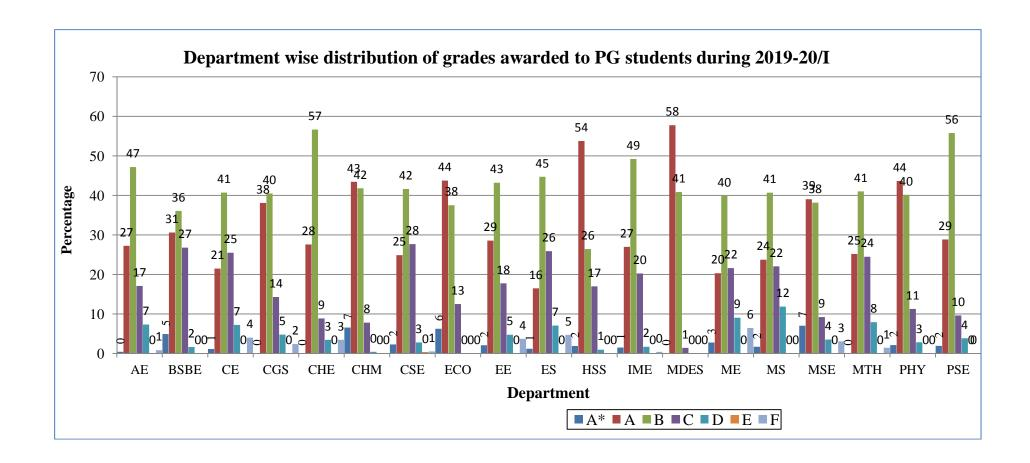


Figure 6: Distribution of all grades awarded to PG students

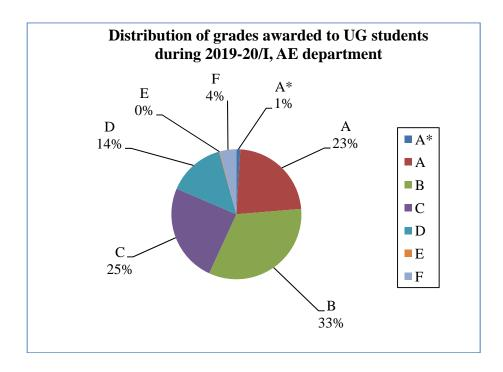


Figure 7Data for course numbers: AE201A, AE311A, AE321A, AE331A, AE441A, AE451A, AE461A, AE471A, AE472A, AE610A, AE614A, AE618A, AE630A, AE649A, AE663A, AE676A, AE684A, AE686A, AE690A, AE720A, AE777A, TA101A

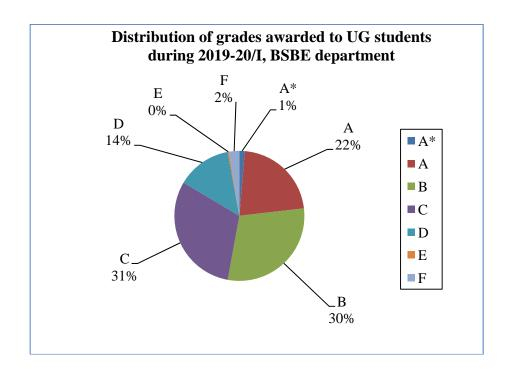


Figure 8Data for course numbers: BSE211A, BSE311A, BSE312A, BSE398A, BSE411A, BSE412A, BSE492A, BSE498A, BSE611A, BSE631A, BSE642A, BSE655A, BSE656A, ESO206A, LIF101A

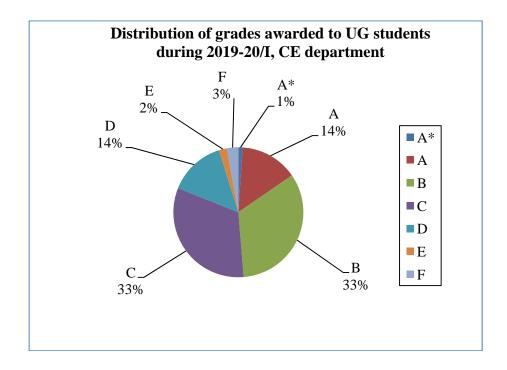


Figure 9Data for course numbers: CE213A, CE241A, CE311A, CE331A, CE351A, CE361A, CE371A, CE441B, CE451A, CE471A, CE481A, CE491A, CE492A, CE606A, CE616A, CE620A, CE621A, CE630A, CE631A, CE640A, CE641A, CE651A, CE65A, CE666A, CE671A, CE678A, ESO202A, ESO208A

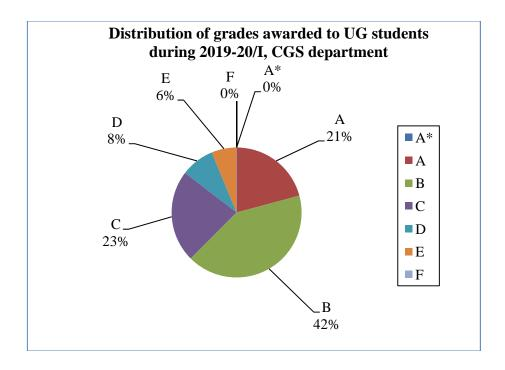


Figure 10Data for course numbers: CGS601A

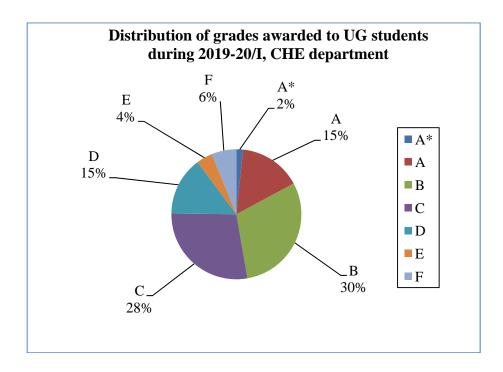


Figure 11Data for course numbers: CHE251A, CHE312A, CHE313A, CHE352A, CHE398A, CHE453A, CHE463A, CHE492A, CHE497A, CHE616A, CHE622A, CHE633A, CHE641A, CHE661A, ESO201A

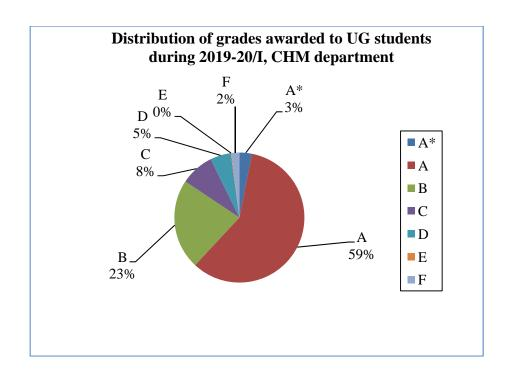


Figure 12
Data for course numbers: CHM101A, CHM102A, CHM203A, CHM303A, CHM305A, CHM321A, CHM345A, CHM401A, CHM421A, CHM423A, CHM441A, CHM491A, CHM503A, CHM521A, CHM600A, CHM602A, CHM611A, CHM621A, CHM631A, CHM646A, CHM647A, CHM648A, CHM654A, CHM664A, CHM668A, CHM683A, CHM684A, CHM685A, CHM691A

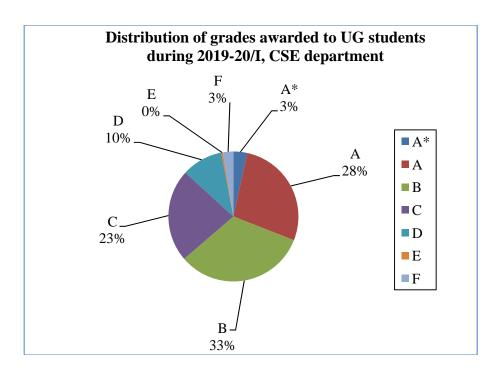


Figure 13Data for course numbers: CS201A, CS252A, CS330A, CS340A, CS345A, CS350A, CS360A, CS395A, CS396A, CS498A, CS622A, CS628A, CS631A, CS633A, CS647A, CS652A, CS655A, CS656A, CS665A, CS698L, CS738A, CS771A, ESC101A, ESO207A

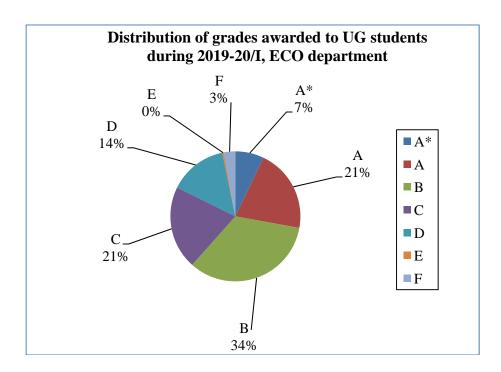


Figure 14Data for course numbers: ECO101A, ECO301A, ECO321A, ECO341A, ECO398A, ECO411A, ECO412A, ECO498A, ECO522A, ECO755A

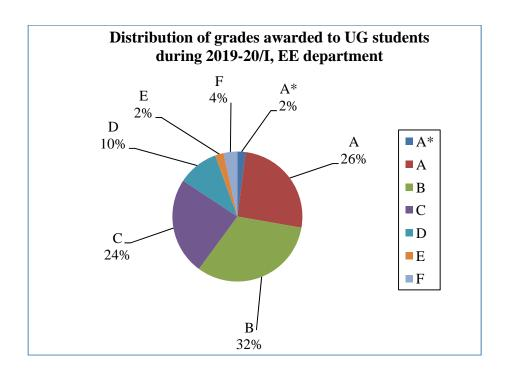


Figure 15Data for course numbers: EE200A, EE320A, EE330A, EE370A, EE380A, EE391A, EE392A, EE480A, EE491A, EE492A, EE601A, EE602A, EE604A, EE610A, EE614A, EE616A, EE618A, EE621A, EE629A, EE634A, EE641A, EE650A, EE653A, EE654A, EE664A, EE667A, EE668A, EE670A, EE677A, EE683A, EE698D, EE698F, EE698J, EE698U, EE698V, EE698W, EE698X, ESC201A, ESO203A

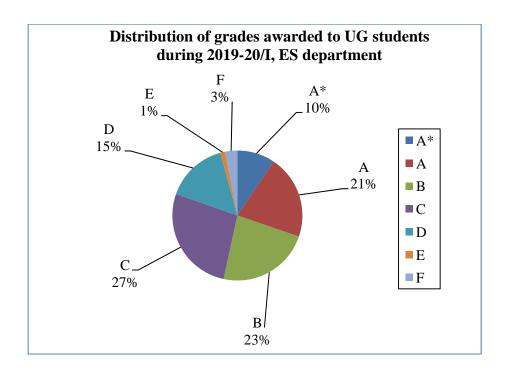


Figure 16 Data for course numbers: ES311A, ES393A, ES400A, ES411A, ES412A, ES417A, ES450A, ES454A, ES455A, ES644A, ES654A, ES655A, ES0213A

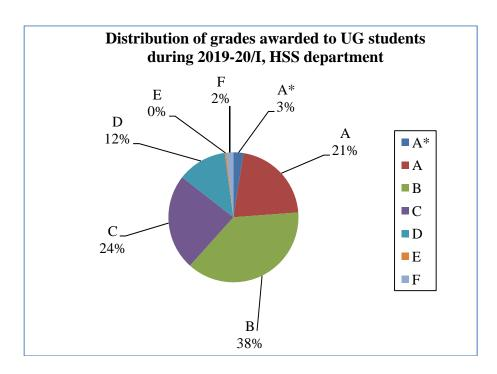


Figure 17Data for course numbers: ART106A, ART402A, ART406A, ART709A, ECO201A, ECO504A, ECO523A, ENG112C, ENG122A, ENG124A, ENG125A, ENG408A, ENG434A, ENG460A, ENG719A, ENG742A, PHI140A, PHI446A, PHI455A, PHI785A, PSY151A, PSY151B, PSY152A, PSY451A, PSY468A, SOC171A, SOC171B, SOC171C, SOC473A, SOC477A, SOC479A

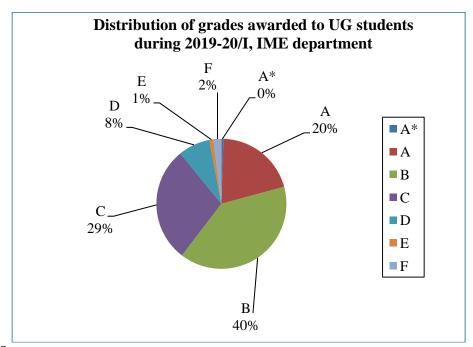


Figure 18Data for course numbers: IME602A, IME605A, IME636A, IME641A, IME672A, IME692A, MBA611A, MBA623A, MBA634A, MBA651A, MBA664A, MBA666A, MBA671A, MBA717A, MBA749A, MBA772A, MBA776A

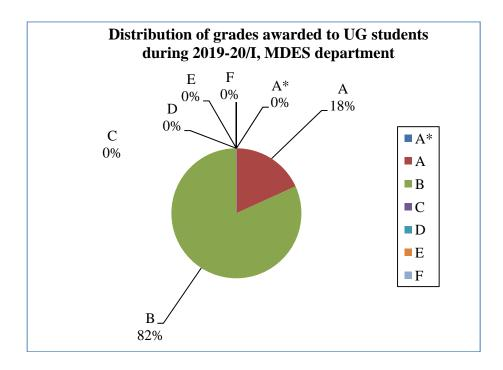


Figure 19
Data for course numbers: DES601A, DES602A, DES681A

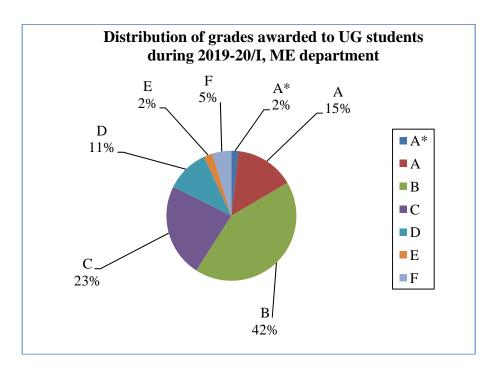


Figure 20Data for course numbers: ESO204A, ESO209A, IDC603A, ME251A, ME301A, ME321A, ME340A, ME352A, ME361A, ME401A, ME451A, ME452A, ME498A, ME623A, ME626A, ME630A, ME631A, ME641A, ME645A, ME647A, ME662A, ME681A, ME685A, ME690A, ME698M, ME698U, ME762A, ME766A, ME778A, TA202A

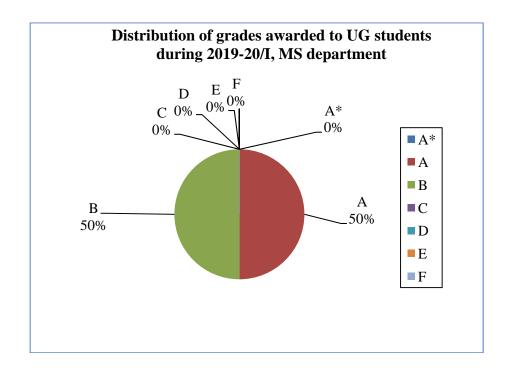


Figure 21 Data for course numbers: MS602A

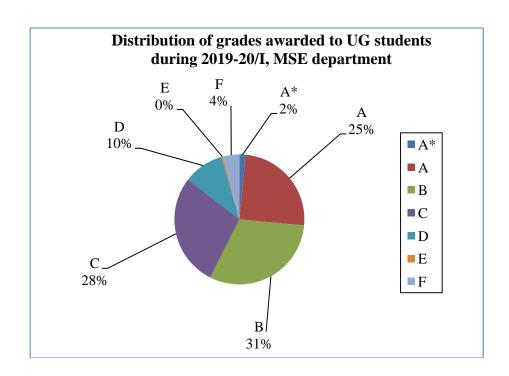


Figure 22Data for course numbers: ESO205A, MSE201A, MSE301A, MSE302A, MSE303A, MSE311A, MSE313A, MSE349A, MSE497A, MSE622A, MSE628A, MSE642A, MSE658A, MSE659A, MSE664A, MSE670A, MSE671A, MSE678A, MSE693A, MSE694A, TA201A

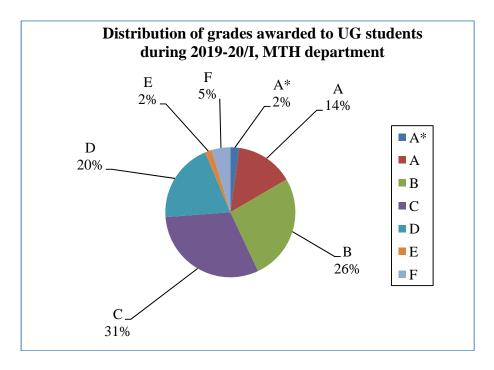


Figure 23Data for course numbers: MSO202A, MSO203B, MTH101A, MTH201A, MTH202A, MTH215A, MTH301A, MTH302A, MTH305A, MTH392A, MTH393A, MTH403A, MTH405A, MTH409A, MTH412A, MTH415A, MTH424A, MTH428A, MTH430A, MTH431A, MTH432A, MTH433A, MTH434A, MTH511A, MTH515A, MTH517A, MTH522A, MTH598A, MTH612A, MTH621A, MTH649A, MTH658A, MTH673A, MTH690A, MTH712A, MTH713A, MTH721A, MTH754A

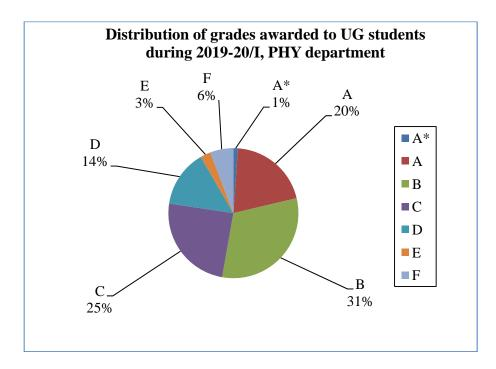


Figure 24Data for course numbers: PHY101A, PHY102A, PHY103A, PHY205A, PHY224A, PHY305A, PHY307A, PHY309A, PHY315A, PHY401A, PHY407A, PHY421A, PHY431A, PHY441A, PHY461A, PHY462A, PHY501A, PHY524, PHY543A, PHY552A, PHY555A, PHY556A, PHY563A, PHY565A, PHY590A, PHY596A, PHY598A, PHY605A, PHY613A, PHY631A, PHY649A, PHY651A, PHY670A, PHY672A, PHY681A

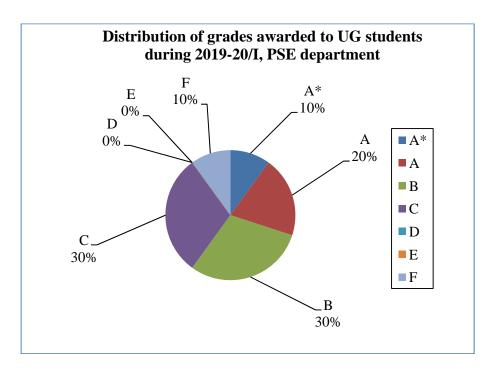


Figure 25Data for course numbers: PSE601A, PSE602A

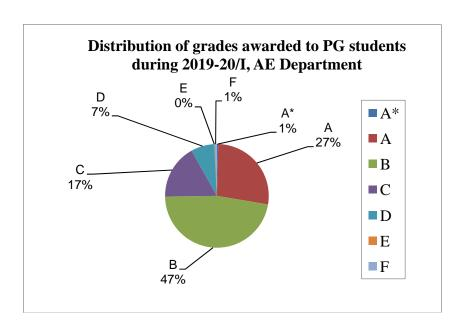


Figure 26Data for course numbers: AE311A, AE441A, AE461A, AE601A, AE602A, AE610A, AE614A, AE618A, AE630A, AE647A, AE649A, AE663A, AE664A, AE670A, AE672A, AE676A, AE682A, AE684A, AE686A, AE688A, AE690A, AE720A, AE777A

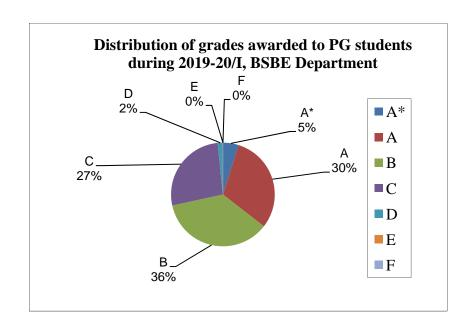


Figure 27Data for course numbers: BSE611A, BSE613A, BSE631A, BSE642A, BSE651A, BSE655A, BSE656A

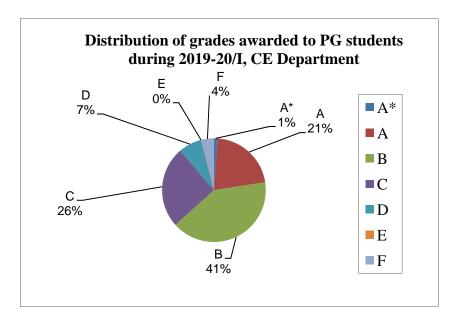


Figure 28Data for course numbers: CE441B, CE603A, CE604A, CE605A, CE606A, CE610A, CE611A, CE614A, CE616A, CE620A, CE621A, CE630A, CE631A, CE638A, CE640A, CE641A, CE651A, CE664A, CE665A, CE666A, CE671A, CE678A, CE682A, CE683A, CE723A, CE770A, CE772A, CE773B

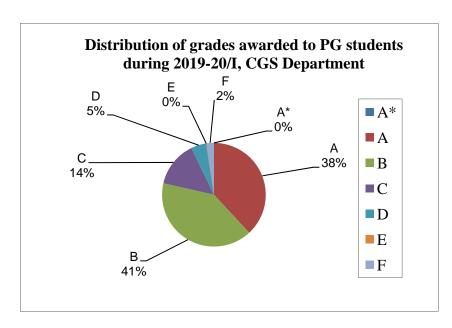


Figure 29Data for course numbers: CGS600A, CGS601A, CGS700A

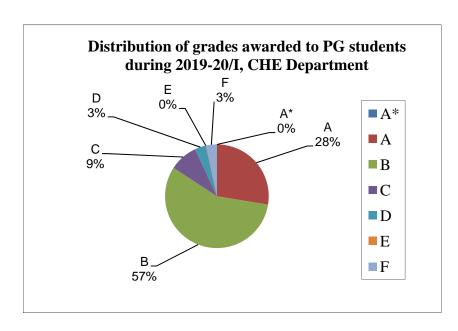


Figure 30
Data for course numbers: CHE611A, CHE616A, CHE621A, CHE622A, CHE631A, CHE633A, CHE641A, CHE652A, CHE661A, CHE679A

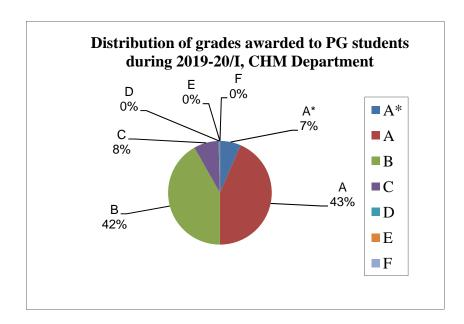


Figure 31Data is for course numbers: CHM503A, CHM521A, CHM600A, CHM602A, CHM609A, CHM611A, CHM621A, CHM629A, CHM631A, CHM645A, CHM646A, CHM647A, CHM648A, CHM649A, CHM654A, CHM664A, CHM668A, CHM683A, CHM684A, CHM685A, CHM691A

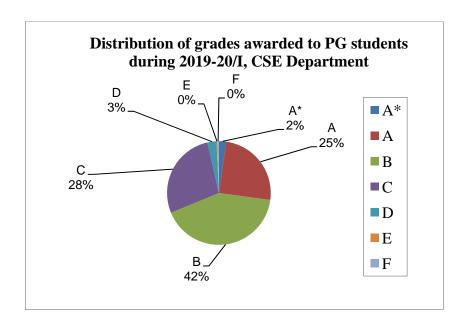


Figure 32Data for course numbers: CS340A, CS350A, CS360A, CS622A, CS628A, CS631A, CS633A, CS647A, CS652A, CS654A, CS655A, CS656A, CS665A, CS698L, CS738A, CS771A, CS797A

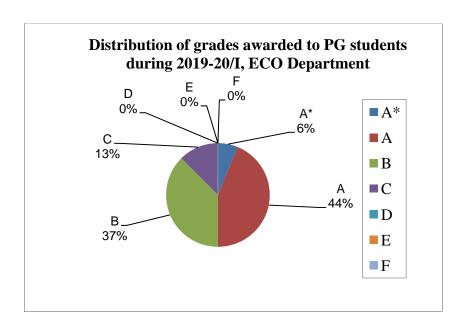


Figure 33Data for course numbers: ECO522A, ECO542A, ECO755A

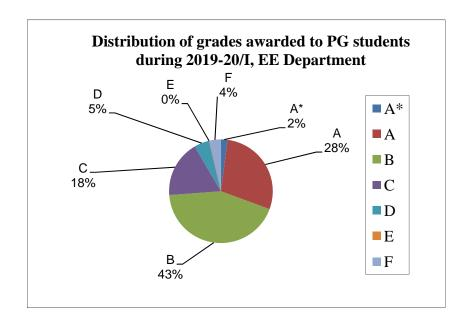


Figure 34Data for course numbers EE601A, EE602A, EE604A, EE605A, EE610A, EE614A, EE616A, EE617A, EE618A, EE621A, EE629A, EE630A, EE632A, EE634A, EE641A, EE645A, EE647A, EE650A, EE653A, EE654A, EE660A, EE664A, EE668A, EE670A, EE677A, EE683A, EE684A, EE698D, EE698F, EE698J, EE698U, EE698V, EE698W, EE698X

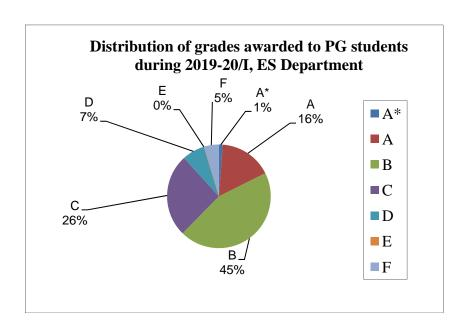


Figure 35Data for course numbers: ES644A, ES647A, ES651A, ES654A, ES655A

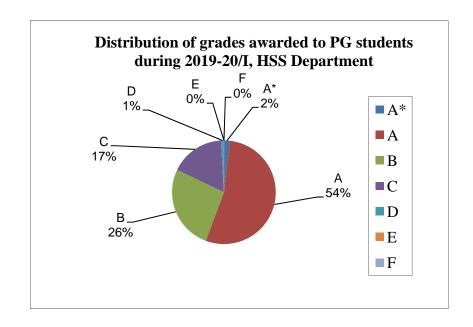


Figure 36Data for course numbers: ART701A, ART709A, ART710A, ECO732A, ECO737A, ECO745A, ECO750A, ECO760A, ENG408A, ENG707A, ENG712A, ENG716A, ENG719A, ENG735A, ENG742A, ENG765A, ENG777A, PHI753A, PHI755A, PHI785A, PSY774A, PSY776A, PSY789A, SOC720A, SOC721A, SOC745A, SOC752A

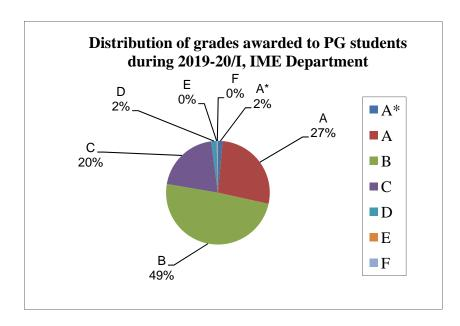


Figure 37
Data for course numbers: IME602A, IME603A, IME605A, IME636A, IME641A, IME671A, IME672A, IME692A, MBA601A, MBA606A, MBA611A, MBA623A, MBA631A, MBA634A, MBA647A, MBA651A, MBA664A, MBA666A, MBA671A, MBA701A, MBA712A, MBA713A, MBA717A, MBA749A, MBA772A, MBA774A, MBA776A, MBA777A, VLM601, VLM602, VLM603, VLM604, VLM605, VLM606

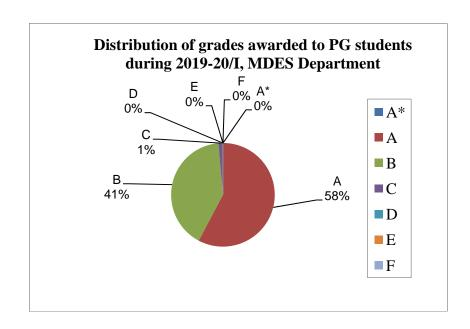


Figure 38Data for course numbers: DES601A, DES602A, DES605A, DES681A

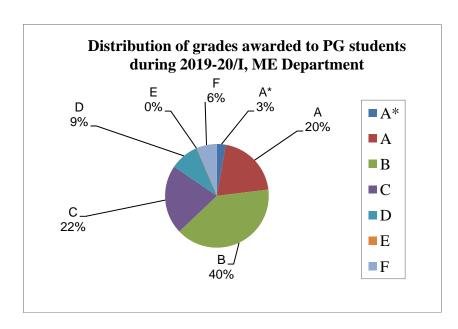


Figure 39Data for course numbers: IDC603A, ME621A, ME623A, ME625A, ME626A, ME630A, ME631A, ME641A, ME645A, ME647A, ME661A, ME662A, ME670A, ME676A, ME681A, ME685A, ME690A, ME698M, ME698U, ME701A, ME762A, ME766A, ME778A

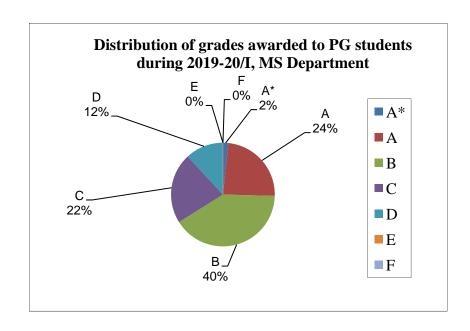


Figure 40Data for course numbers: MS601A, MS602A, MS603A

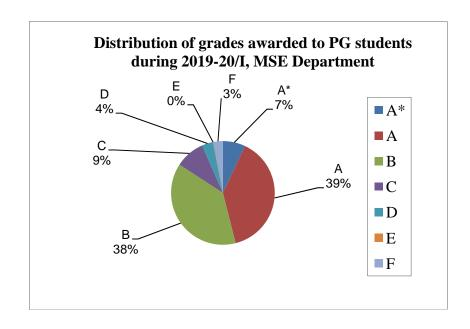


Figure 41
Data for course numbers: MSE615A, MSE622A, MSE626A, MSE628A, MSE642A, MSE658A, MSE659A, MSE664A, MSE670A, MSE671A, MSE678A, MSE693A, MSE694A

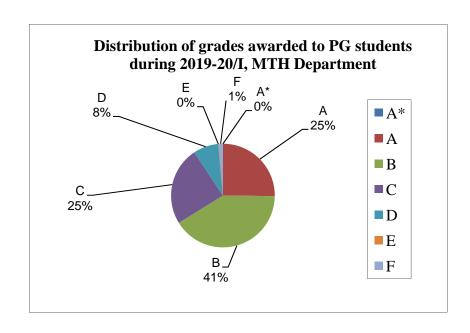


Figure 42Data for course numbers: MTH302A, MTH392A, MTH405A, MTH412A, MTH415A, MTH424A, MTH428A, MTH511A, MTH517A, MTH607A, MTH612A, MTH621A, MTH640A, MTH649A, MTH658A, MTH667A, MTH669A, MTH673A, MTH690A, MTH697A, MTH698A, MTH713A, MTH721A, MTH753A, MTH754A, MTH755A

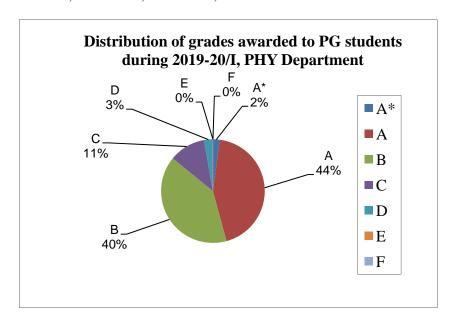


Figure 43Data for course numbers: PHY205A, PHY309A, PHY407A, PHY543A, PHY563A, PHY565A, PHY601A, PHY605A, PHY613A, PHY631A, PHY649A, PHY651A, PHY670A, PHY672A, PHY681A, PHY696A, PHY698A

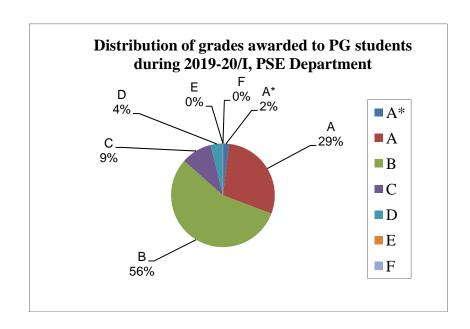


Figure 44Data for course numbers: PSE601A, PSE602A, PSE603A

Annexure -1 Average grade awarded to students across the Institute in 2019-20/I

Category of Students						Average Grade (out of			
	A*	A	В	С	D	Е	F	10.0)	
All UG students (including core courses)	2	22	32	26	13	1	4	7.06	
UG students, in Core courses only	2	21	33	26	13	2	3	7.03	
All PG Students	2	28	43	19	4	0	2	7.87	

Annexure – 2

Cumulative Performance Index (CPI) Statistics of All Registered Students in 2019-20/I

Program	Total No.	> 9.5	> 9.0-9.5	> 8.0-9.0	> 7.0-8.0	> 6.0-7.0	> 5.0-6.0	> 4.0-5.0	≤ 4.0
PG	3157	280	380	974	1122	259	85	15	42
		9	12	31	36	8	3	0	1
UG	4218	286	315	809	841	870	601	330	166
		6.8	7.5	19.2	19.9	20.6	14.2	7.8	3.9
CORE COURSES (UG)	1157	117	71	207	228	210	161	88	75
		10.1	6.1	17.9	19.7	18.2	13.9	7.6	6.5

