## STATISTICAL REPORT

**OF** 

## GRADES AWARDED

2012-13/II



FEBRUARY-2014

Office of the Dean of Academic Affairs
Indian Institute of Technology Kanpur

## LIST OF CONTENTS

**CONTENTS** 

S.No.

Page No.

1.	Figure 1: Distribution of all grades awarded to UG and PG students across the institute.	1
2.	Figure 2: Distribution of all grades awarded to UG students	1
3.	Figure 3: Distribution of all Core courses grades awarded to UG students	2
4.	Figure 4: Distribution of all grades awarded to PG students	2
<b>5.</b>	Figure 5: Distribution of all grades awarded to UG students	3
6.	Figure 6: Distribution of all grades awarded to PG students	4
7.	Figure 7: AE department distribution of grades awarded to UG students	5
8.	Figure 8: BSBE department distribution of grades awarded to UG students	5
9.	Figure 9: CE department distribution of grades awarded to UG students	6
10.	Figure 10: CHE department distribution of grades awarded to UG students	6
11.	Figure 11: CHM department distribution of grades awarded to UG students	7
12.	Figure 12: CSE department distribution of grades awarded to UG students	7
<b>13.</b>	Figure 13: EE department distribution of grades awarded to UG students	8
14.	Figure 14: HSS department distribution of grades awarded to UG students	8
<b>15.</b>	Figure 15: IME department distribution of grades awarded to UG students	9
16.	Figure 16: Design department distribution of grades awarded to UG students	9
<b>17.</b>	Figure 17: ME department distribution of grades awarded to UG students	10
18.	Figure 18: MSE department distribution of grades awarded to UG students	10
19.	Figure 19: MTH department distribution of grades awarded to UG students	11
20.	Figure 20: PHY department distribution of grades awarded to UG students	11
21.	Figure 21: AE department distribution of grades awarded to PG students	12
22.	Figure 22: BSBE department distribution of grades awarded to PG students	12
23.	Figure 23: CE department distribution of grades awarded to PG students	13
24.	Figure 24: CHE department distribution of grades awarded to PG students	13
<b>25.</b>	Figure 25: CHM department distribution of grades awarded to PG students	14
<b>26.</b>	Figure 26: CSE department distribution of grades awarded to PG students	14
27.	Figure 27: EE department distribution of grades awarded to PG students	15
28.	Figure 28: HSS department distribution of grades awarded to PG students	15
<b>29</b> .	Figure 29: IME department distribution of grades awarded to PG students	16
<b>30.</b>	Figure 30: Design department distribution of grades awarded to PG students	16
31.	Figure 31: ME department distribution of grades awarded to PG students	17
<b>32.</b>	Figure 32: MSE department distribution of grades awarded to PG students	17
33.	Figure 33: MSP department distribution of grades awarded to PG students	18
34.	Figure 34: MTH department distribution of grades awarded to PG students	18
<b>35.</b>	Figure 35: PHY department distribution of grades awarded to PG students	19

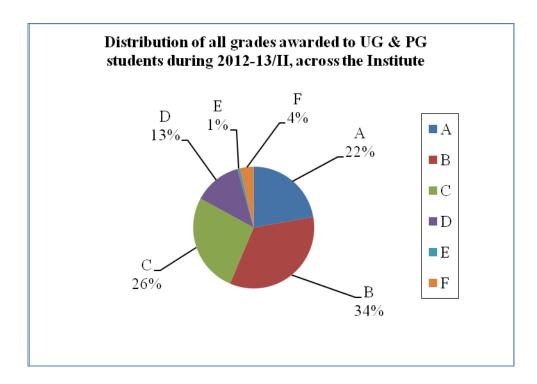


Figure 1
Distribution of all grades awarded to UG and PG students across the institute

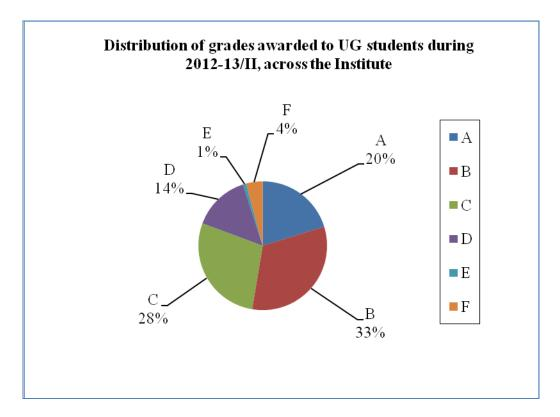
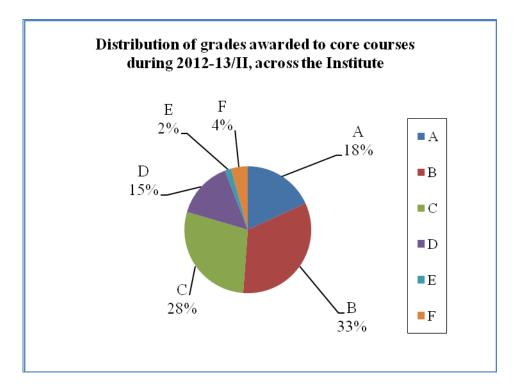


Figure 2 (UG students) include all students who have a 5-digit roll number (All B. Tech, Msc-2yr, BT part of BT-MT)



**Figure 3:**Data for Core course numbers: ART103/A, ART105/A, ART106A, ART402, CHM101A/N, CHM102A, CHM202A/302, CSO202/A, ECO101/A, ENG124/A, ESC101A/N, ESC201A, ESO201A/202, ESO202A/ESO204, ESO203A/210, LIF101A, MSO201A/ESO209, MTH101A, MTH102A/N, PHI142/A, PHY101A, PHY102A/N, PHY103A/N, PSO201A, PSY151A/151, SOC171/A, TA101A/N, TA201A/N, TA202A/N

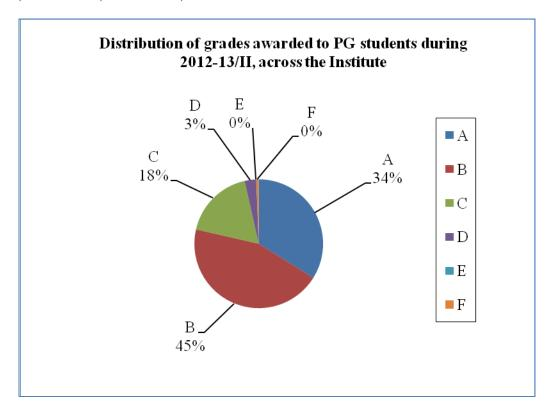


Figure 4: PG students include all students (All M. Tech, MT Part of BT-MT, PhD, MBA, M. Des)

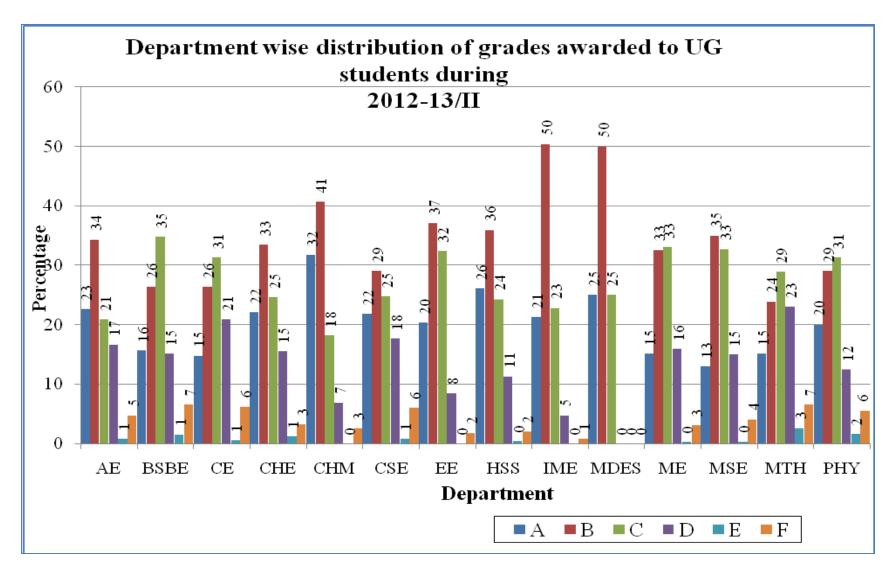


Figure 5 Distribution of all grades awarded to UG students

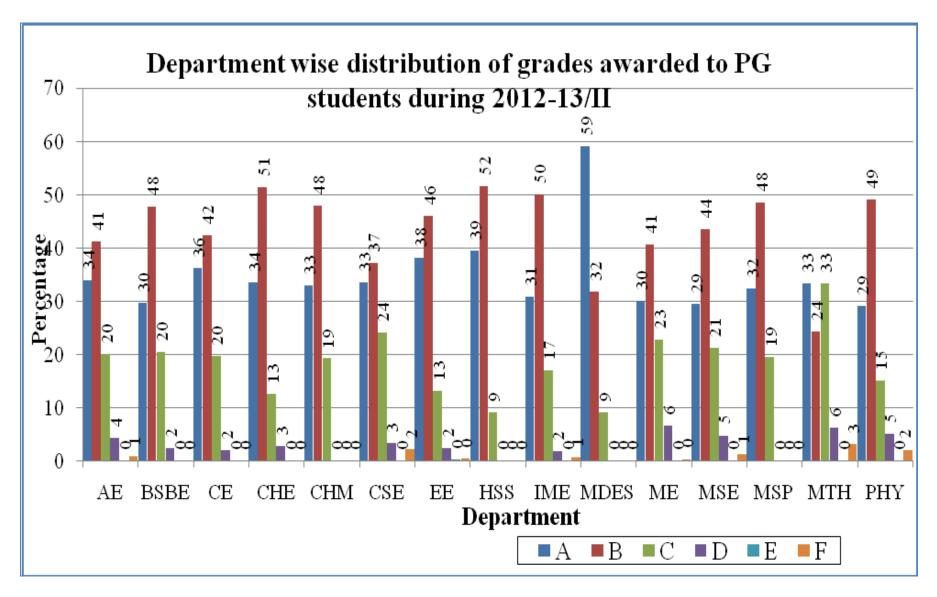
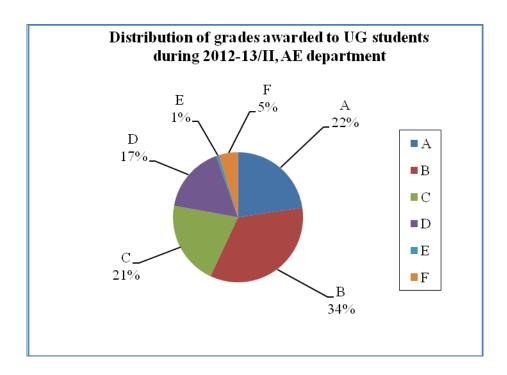
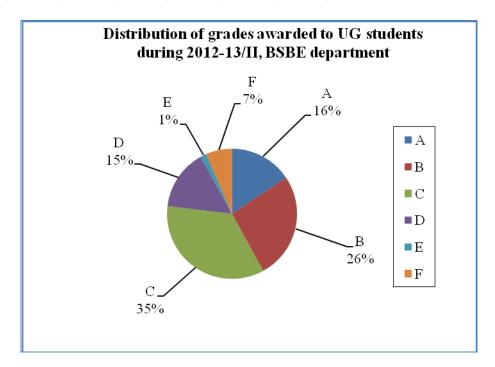


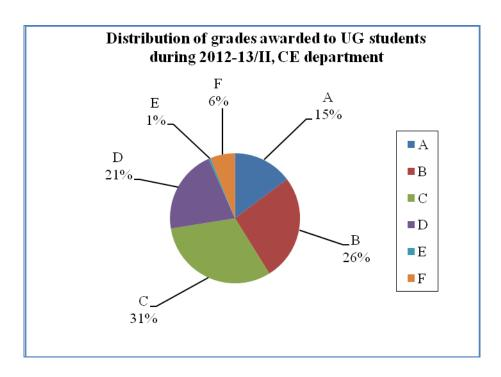
Figure 6: Distribution of all grades awarded to PG students



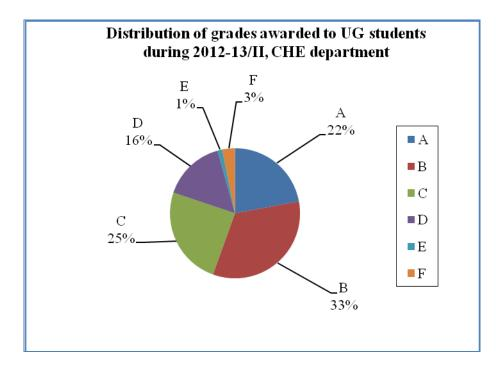
**Figure 7**Data for course numbers: AE211/A, AE251A, AE312, AE332, AE342, AE422/322, AE462, AE481, AE614, AE641, AE658, AE675, AE681, AE701



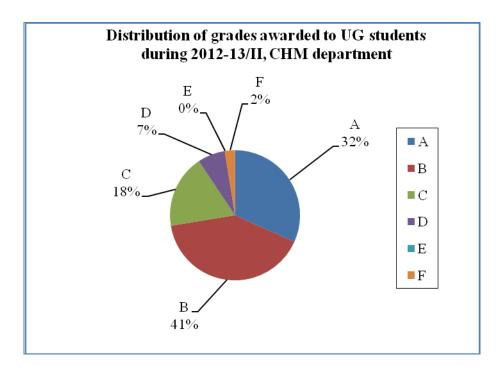
**Figure 8**Data for course numbers: BSE221A/216, BSE222A, BSE223A, BSE314, BSE341, BSE391, BSE392, BSE634, BSE636, BSE638, BSE652, BSE653, BSE680, LIF101A



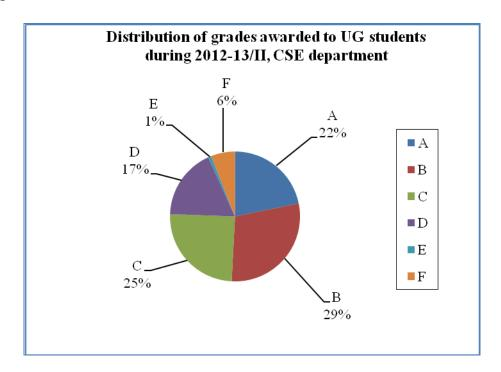
**Figure 9**Data for course numbers: CE242A/CE251, CE262A/CE312N, CE272A/CE222, CE322, CE332, CE362, CE373, CE382, CE454, CE462, CE615, CE622N, CE629, CE634N, CE636, CE641, CE674, CE676, CE723N, EEM701, ESO202A/ESO204



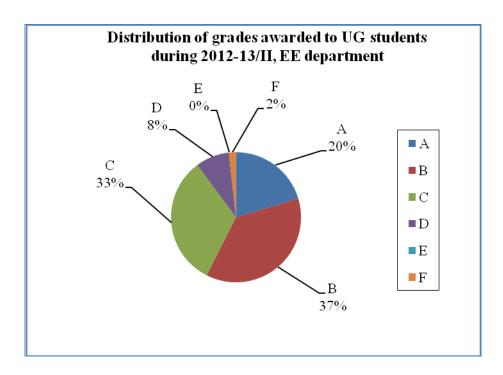
**Figure 10**Data for course numbers: CHE211A, CHE221A/221, CHE261A/361, CHE313, CHE362, CHE381, CHE391, CHE452, CHE463, CHE494, CHE495, CHE496, CHE613, CHE659, CHE662, CHE674, CHE688, ESO201A/202



**Figure 11**Data for course numbers: CHM101A/N, CHM102A, CHM202A/302, CHM222/A, CHM242A/341, CHM343, CHM402, CHM422, CHM442, CHM443, CHM481, CHM482/SE344, CHM602, CHM631, CHM662, CHM684, CHM695, CSO202/A, SE331



**Figure 12**Data for course numbers: CS201A/201, CS202A/203B, CS220/A, CS252A, CS315, CS335, CS345, CS365/SE367/A, CS422, CS620, CS625, CS634, CS640, CS642, CS647, CS653, CS686, CS698E, CS719, ESC101A/N



**Figure 13**Data for course numbers: EE210/A, EE250/A, EE301, EE311, EE321, EE340, EE360, EE381, EE608, EE611, EE618, EE622, EE623, EE659, EE662, EE665, EE670, EE679, EE682, EE698B, EE698W, ESC201A, ESO203A/210

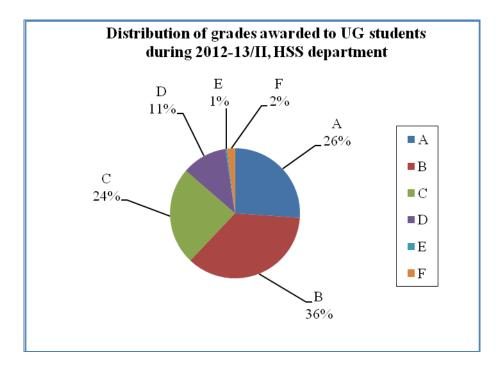
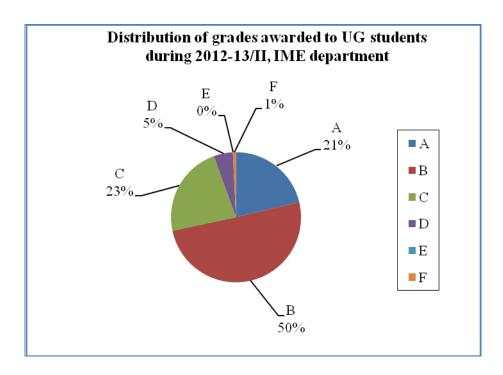


Figure 14
Data for course numbers: ART103/A, ART105/A, ART106A, ART402, ECO101/A, ECO221A/202, ECO261A, ECO303, ECO312, ECO332, ECO423, ECO424, ECO444, ECO502, ECO745, ENG124/A, ENG434, ENG446, ENG448, HSS403, PHI142/A, PHI442, PHI448, PSY151A/151, PSY451, PSY457, PSY468, SOC171/A, ECO752, SOC473, SOC477



**Figure 15**Data for course numbers: IME642, MBA616, MBA626, MBA628, MBA630, MBA635, MBA640, MBA645, MBA647/A, MBA649, MBA652, MBA663, MBA665, MBA678

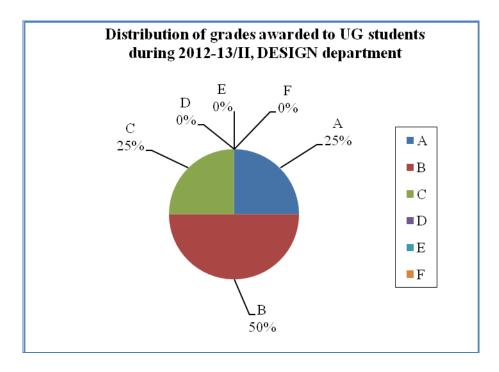
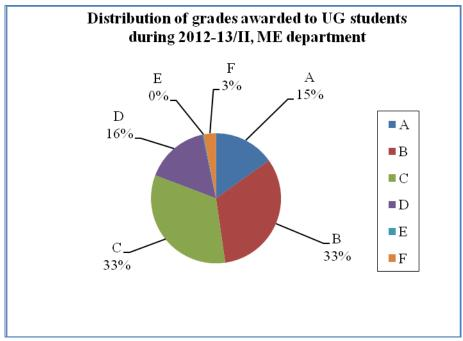
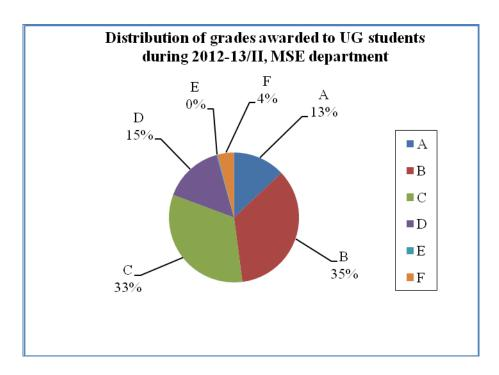


Figure 16
Data for course numbers: DES603, DES682, DES698



**Figure 17**Data for course numbers: ME222A, ME231/A, ME301, ME351, ME353, ME359, ME371, ME452, ME461, ME622, ME623, ME626, ME627, ME642, ME649, ME664, ME682, ME698D, ME720, ME728, ME752, ME756, ME762, ME774, ME778, NT642, TA101A/N, TA202A/N, NT633, NT651



**Figure 18**Data for course numbers: MSE202A/210, MSE203A, MSE204A, MSE331, MSE340, MSE350, MSE370, MSE467, MSE480, MSE628, MSE646, MSE648, MSE663, MSE665, MSE670, MSE681, MSE685, TA201A/N

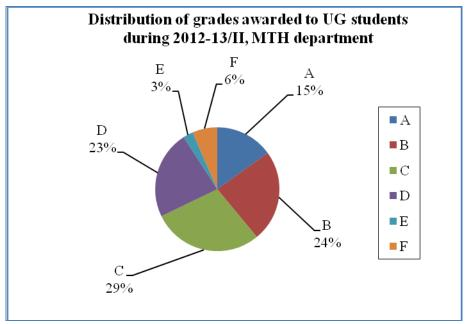
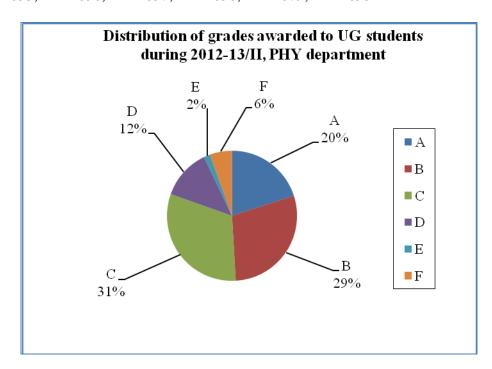
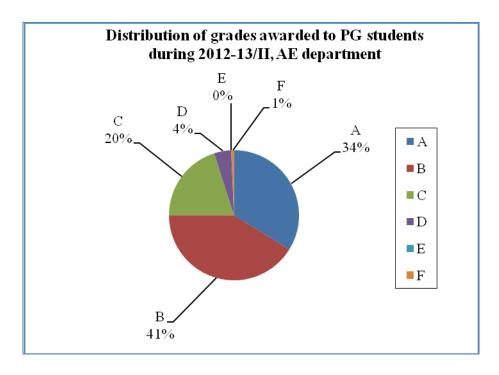


Figure 19
Data for course numbers: MSO201A/ESO209, MTH101A, MTH102A, MTH102N, MTH204/A, MTH302/A, MTH304, MTH306/SE356, MTH308, MTH404, MTH411, MTH412, MTH416, MTH418, MTH421A, MTH424, MTH511, MTH514/SE359, MTH516, MTH603, MTH611, MTH627, MTH648, MTH649, MTH653, MTH656, MTH657, MTH658, MTH679, MTH693



**Figure 20**Data for course numbers: PHY101A, PHY102A/N, PHY103A/N, PHY204, PHY210/A, PHY226B, PHY306/A/SE312/A, PHY412/SE316/A, PHY422, PHY432, PHY461/462, PHY473, PHY502, PHY524, PHY553, PHY563, PHY565, PHY566, PHY568, PHY571, PHY621, PHY624, PHY644, PHY680, PHY690/Q, PHY690T, PHY692, PHY697B, PSO201A



**Figure 21**Data for course numbers: AE342, AE422, AE462, AE604, AE612, AE614, AE625, AE641, AE648, AE658, AE662, AE675, AE678, AE681, AE683, AE687, AE698, AE701

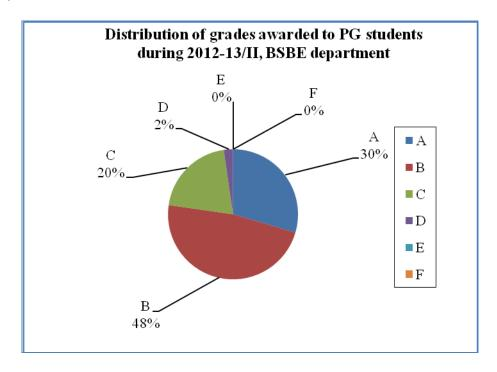
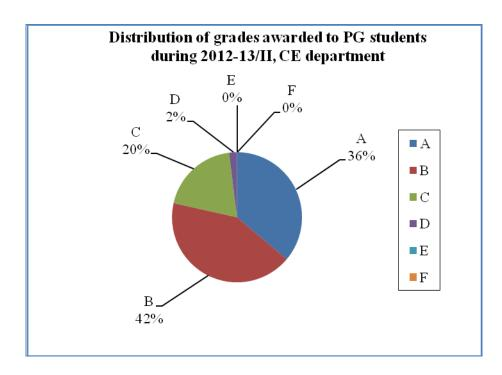
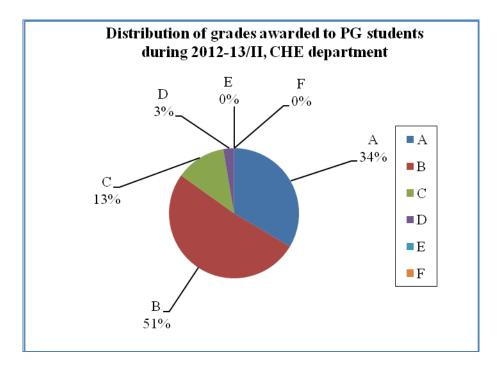


Figure 22
Data for course numbers BSE633, BSE634, BSE636, BSE638, BSE652, BSE653, BSE680



**Figure 23**Data for course numbers: CE362, CE462, CE613, CE615, CE619, CE622N, CE629, CE632N, CE634N, CE636, CE641, CE645, CE646, CE648, CE673N, CE674, CE676, CE682N, CE690, CE723N, EEM604, EEM609, EEM613, EEM701



**Figure 24**Data for course numbers: CHE452, CHE453, CHE463, CHE601, CHE602, CHE613, CHE642, CHE659, CHE662, CHE674, CHE688

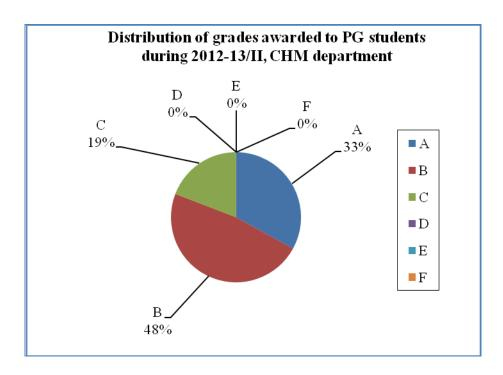
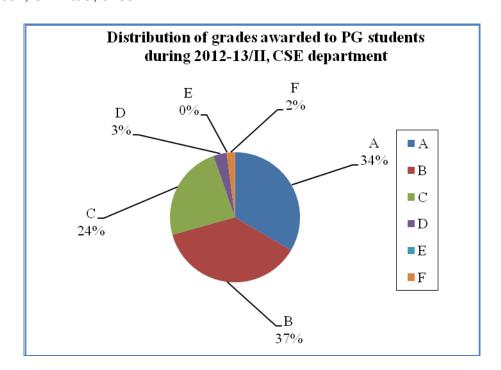
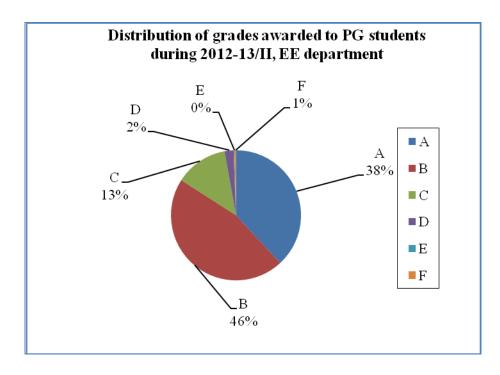


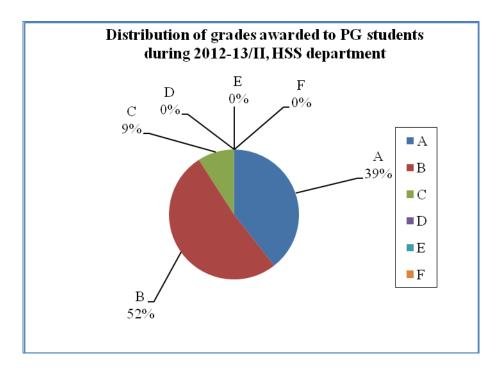
Figure 25
Data is for course numbers: CHM602, CHM612, CHM616, CHM631, CHM662, CHM684, CHM695, SE331



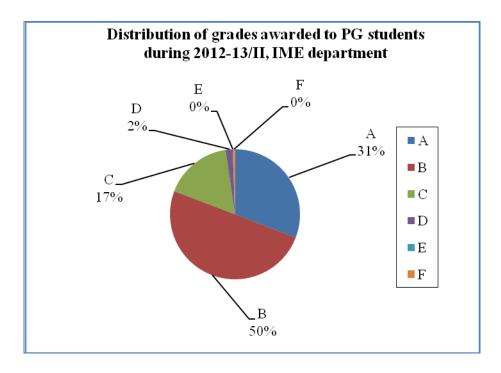
**Figure 26**Data for course numbers: CS365, CS422, CS620, CS625, CS634, CS640, CS642, CS647, CS653, CS654, CS686, CS698E, CS719



**Figure 27**Data for course numbers: EE600, EE608, EE611, EE618, EE619, EE622, EE623, EE629, EE632, EE633, EE639, EE642, EE643, EE648, EE649, EE659, EE662, EE665, EE670, EE679, EE682, EE686, EE698B, EE698V, EE698W, EE698X, EE698Z, EEM702



**Figure 28**Data for course numbers: ART103, ART402, ECO735, ECO745, ECO754, ENG434, ENG701, ENG709, ENG716, ENG735, ENG750, ENG751, ENG752, HSS403, PHI442, PSY457, PSY468, PSY790, SOC720, SOC721, SOC723, SOC750, ECO752, SOC473, SOC477



**Figure 29**Data for course numbers: IME624, IME625, IME641, IME642, IME700, MBA607, MBA616, MBA621, MBA626, MBA628, MBA630, MBA633, MBA634, MBA635, MBA640, MBA645, MBA647, MBA649, MBA652, MBA661, MBA663, MBA665, MBA677, MBA678

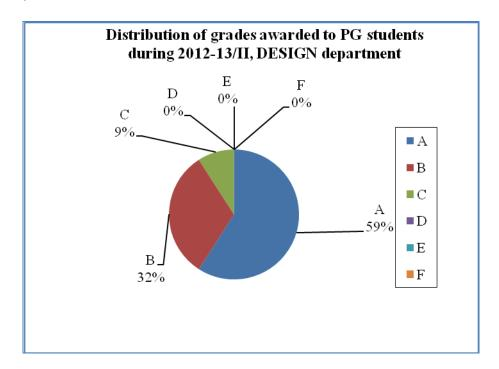
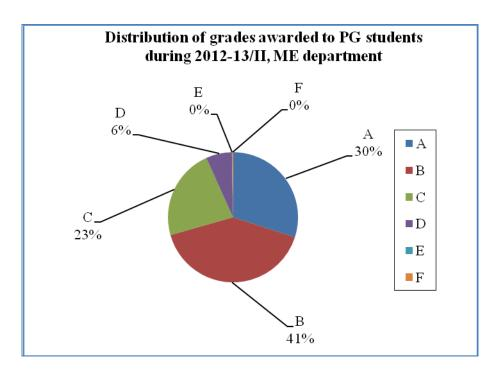
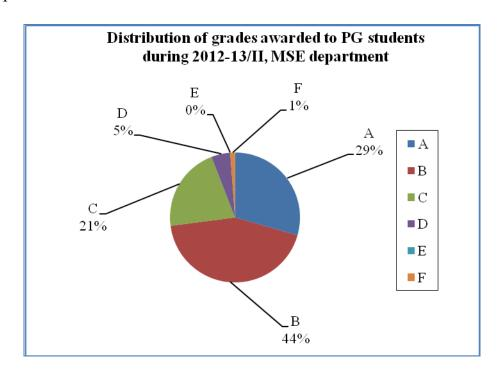


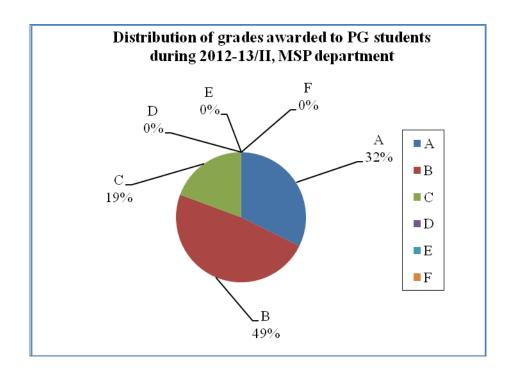
Figure 30 Data for course numbers: DES603, DES623, DES682, DES698



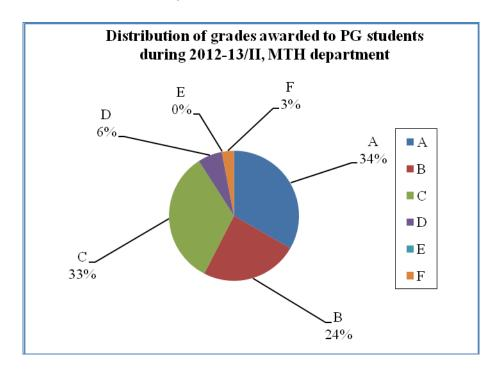
**Figure 31**Data for course numbers: ME353, ME461, ME622, ME623, ME626, ME627, ME642, ME647, ME649, ME664, ME673, ME682, ME698D, ME720, ME721, ME725, ME728, ME752, ME756, ME761, ME762, ME773, ME774, ME778, NT642, NT614, NT633, NT651



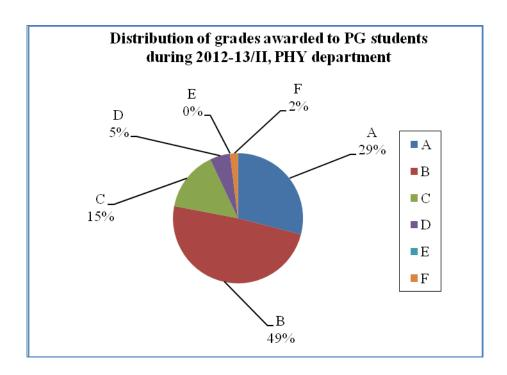
**Figure 32**Data for course numbers: MSE350, MSE370, MSE628, MSE646, MSE648, MSE663, MSE665, MSE670, MSE681, MSE685



**Figure 33** Data for course numbers: MS604, MS605



**Figure 34**Data for course numbers: MTH412, MTH611, MTH627, MTH648, MTH649, MTH653, MTH656, MTH657, MTH684, MTH693, MTH751, MTH752, MTH755



**Figure 35**Data for course numbers: PHY412/SE316, PHY602, PHY621, PHY624, PHY644, PHY646, PHY663, PHY680, PHY690T, PHY692, PHY697B, LT611, LT680

Annexure -1 Average grade awarded to students across the Institute in 2012-13/II

Category of Students	% of Stu	% of Students with different grades					
	A	В	С	D	Е	F	(out of 10.0)
All UG students (including core courses)	20	32	28	14	1	4	6.9
UG students, in Core courses only	18	33	28	15	2	4	6.8
All PG Students	34	45	18	3	0	1	8.2